




# **Annual Report**





# Chairman's Message

It is with great pleasure that I present the Annual Report of the Indian Ocean Memorandum of Understanding (IOMOU) for the year 2014.

2014 has been a year of significant developments, some of which are publication of the revised manual for the port State control officers, launching of the new version of the IOMOU website, inclusion of the International Convention on Civil Liability for Bunker Pollution Damage, 2001 (Bunkers Convention), and Protocol of 1992 to amend the International Convention on Civil Liability for Oil Pollution Damage, 1969 (CLC Protocol 1992), as relevant instruments in the Memorandum. The Paris MoU Committee

considered and approved the application to grant observes status to the I OMOU, during their 47th Committee meeting. The IOMOU Committee also accepted Paris MoU as an observer of the MOU.

Shipping has remarkably improved its environmental performance over the years and continues to be by far the most environmentally friendly mode of transport available. This has been due to the successful framework provided by the International Maritime Organization (IMO) MARPOL Convention and other IMO instruments. However, it is imperative that all member Authorities of the IOMOU ratify the IMO and ILO Conventions, so as to comply with the international rules, not only for the benefit as a port State but also as a flag State.

In order to help in eliminate sub-standard shipping an effective port State control regime is of utmost significant; accordingly the Committee has laid emphasis on the competence of the PSCOs by conducting training programmes and improved exchange of information between the port State regimes and all involved parties. Time is not far when the port State control would be taken as a tool to ensure ongoing quality of shipping instead of elimination of substandard shipping.

The Committee of the IOMOU considers transparency of PSC activities as one of the most important elements in achieving the goals of PSC- full implementation of international standards in maritime safety and environmental protection. In order to have more transparency in the appeal procedures; procedures for reporting of the outcome of the review panel has been amended.

At present we have seventeen Authorities as members of the IOMOU, however we continue to place importance on increasing the membership of the IOMOU, in order to ensure harmonization of practices and procedures with respect to the port State control in the Indian Ocean region.

In conclusion, I would like to express my sincere appreciation to our Member States, Observers States and Observer Organization, to provide guidance when needed.

#### Francois BEAUGRAND

# Foreword by the Secretary



It gives me great pleasure to present the sixteenth Annual Report of the Indian Ocean Memorandum of Understanding (IOMOU) for the year ending 31 December 2014.

This annual report summarizes the port State control (PSC) performed by the IOMOU member Authorities based on various ship types, flag States and Recognised Organizations. Apart from general information, this report provides the outcome of the results

of PSC inspections undertaken by individual member Authority during the year 2014. In addition, this report also includes statistics and analysis on the results of inspections carried out by the member Authorities during the year 2014.

IOMOU Member Authorities duly realizes the challenges and the role PSC plays in eradicating the substandard shipping, and to face these challenges the IOMOU is committed to enhancing the skills of the port State control officers (PSCO) through consultation and training. PSCO's needs regular specialized training to familiarize themselves with the International Conventions and legislations. The IOMOU Secretariat was able to facilitate training to the PSCOs of the member Authorities, with the support of the Tokyo MoU and the Australian Maritime Safety Authority through the AusAID funding.

The Second Expert Mission on port State control was successfully conducted in Durban, South Africa, in October, 2014. The mission drew experts from Australia, New Zealand and Japan; it helped the PSCOs undergoing the training programme to understand how PSC activities are undertaken in other regimes. I would like to especially thank the Tokyo MoU for the conduct of Expert Mission and New Zealand and Japan for providing experts; and the Australian Maritime Authority for the AusAID funding and experts.

As per the MOU, vessel owners, operators, ROs and Flag states all have the right to appeal against inspection outcomes. The Secretariat received two cases of appeal during the reporting year. A full review of all relevant information was carried out in each case and were dealt with, as per the laid down procedures.

In order to promote better understanding of the activities of the organization and to monitor the developments and changes in the industry which could impact the quality of the shipping a forum with the industry was held and is scheduled to be held during the future Committee meetings.

The IOMOU Secretariat continued to serve its member Authorities well during the year, I would like to thank members for their contribution and particularly the port State control officers of the region for their commitment and professionalism.

You can find more information on the IOMOU web site: www.iomou.org

#### **Dilip Mehrotra**

# Table of Contents

|     |        |  | Page |
|-----|--------|--|------|
| 1.  | INTRO  | DDUCTION                                 |      |
|     | 1.1 G  | eneral                                   | 1    |
|     | 1.2 Li | st of the Members and the Observers      | 2    |
| 2.  | ODCA   | INISATIONAL STRUCTURE                    |      |
| 2.  |        |  | 2    |
|     | 2.1    | Organisational Structure of the IOMOU    | 3    |
|     | 2.2    | IOMOU Secretariat                        | 4    |
|     | 2.3    | Contact Details                          | 4    |
| 3.  | THE C  | OMMITTEE                                 |      |
|     | 3.1    | A description of its work and objectives | 5    |
| 4.  | TRAIN  | IING FOR PORT STATE CONTROL OFFICERS     | 8    |
| 5.  | PORT   | STATE CONTROL DEFICIENCIES               | 11   |
| 6.  | CO-OF  | PERATION WITH OTHER REGIONAL MOUS        | 13   |
| 7.  | IOCIS  | / WEBSITE                                | 14   |
| 8.  | STATU  | IS OF RELEVANT INSTRUMENT                |      |
|     | 8.1    | Status of Relevant Instrument            | 15   |
|     | 8.2    | Status of MARPOL                         | 16   |
| 9.  | STATIS | STICS                                    | 17   |
| 10. | PORT   | STATE CONTROL INSPECTION ACTIVITIES      | 18   |

| 11. | LIST OF TAB | LES AND FIGURES   | Page |
|-----|-------------|---|------|
|     | Table 1     | Deficiencies by Type of Ship                              | 19   |
|     | Table 2     | Deficiencies by Flag                                      | 20   |
|     | Table 3     | Deficiencies by Categories                                | 22   |
|     | Table 4     | Deficiencies by Recognised Organisation                   | 23   |
|     | Table 5     | Comparison of Inspections and Deficiencies per Ship Type  | 24   |
|     | Table 6     | Comparison of Inspections and Detentions per Ship Type    | 25   |
|     | Table 7     | Comparison of Inspections and Detentions per Flag         | 26   |
|     | Table 8     | Comparison of Deficiencies by Categories                  | 29   |
|     | Table 9     | Comparison of Inspections and Deficiencies per Recognised |      |
|     |             | Organisation  | 30   |
|     | Table 10    | Comparison of Inspections and Detentions per Recognised   |      |
|     | /-          | Organisation  | 32   |
|     | Figure 1    | Inspection Efforts  | 34   |
|     | Figure 2    | Types of Ship Inspected                                   | 35   |
|     | Figure 3    | Percentage of Ship Type with Deficiencies                 | 36   |
|     | Figure 4    | Percentage of Detention per Ship Type                     | 37   |
|     | Figure 5    | Percentage of Deficiencies per Flag                       | 38   |
|     | Figure 6    | Percentage of Detentions per Flag                         | 39   |
|     | Figure 7    | Deficiency Percentage by Categories                       | 40   |
|     | Figure 8    | Detention Percentage by Recognised Organisation           | 41   |
|     | Figure 9    | Comparison of Inspections per Ship Type                   | 42   |
|     | Figure 10   | Comparison of Detentions per Ship Type                    | 43   |
|     | Figure 11   | Summary of three Years Inspections with                   |      |
|     | _           | Deficiencies per Ship Type                                | 44   |
|     | Figure 12   | Comparison of Detentions per Flag                         | 45   |
|     | Figure 13   | Summary of three Years Detentions percentage per Flag     | 46   |
|     | Figure 14   | Comparison of Deficiencies by Categories                  | 47   |
|     | Figure 15   | Comparison of Inspections per Recognised Organisation     | 48   |
|     | Figure 16   | Comparison of Detentions per Recognised Organisation      | 49   |
| 12  | DEDORT OF   | CIC ON STOWN HOLIDS OF DEST                               | F0   |
| 12. | KEPUKI UF   | CIC ON STCW HOURS OF REST                                 | 50   |
| 13. | PRESENTATI  | ON OF MEMBER ADMINISTRATION:                              |      |
|     | BANGLADES   |   | 52   |

#### Introduction

#### General

The Memorandum of Understanding on port State control (PSC) in the Indian Ocean region (IOMOU) was finalized on the basis of the first preparatory meeting in India in October 1997 and the second meeting in June 1998 in South Africa. The second meeting was attended by Australia, Bangladesh, Djibouti, Eritrea, Ethiopia, India, Iran, Kenya, Maldives, Mauritius, Mozambique, Myanmar, Oman, Seychelles, South Africa, Sri Lanka, Tanzania and Yemen.

The port State control system aims to verify whether foreign flagged vessels calling at a port of a State, comply with applicable International Maritime Conventions. Each Authority ensures that foreign merchant ships visiting its ports comply with the standards articulated in the relevant

Conventions and all amendments thereto in force. In this context, a participating maritime authority regards a ship flying the flag of another member state as a foreign ship too. When vessels are found not to be in substantial compliance with applicable regulations laws or relevant convention requirements, the PSC system imposes actions to ensure they are brought into compliance. Ships to be inspected are selected on the basis of targeting criteria outlined in the Memorandum and a non-discriminatory policy is observed.

Under the Memorandum, each Authority will establish and maintain an effective system of port State control regime. The mission of the IOMOU among maritime authorities responsible for port State control in the Indian Ocean region is to promote the effective implementation of an improved and harmonized system of port State control by uniform application, of relevant International Maritime Organization (IMO)/International Labor Organization (ILO) instruments on ships operating in the region.

This will be accomplished through the establishment and maintenance of a harmonized system of port State control by the member Authorities, and the effective operation of the Committee, the Secretariat and the IOCIS. Of particular importance are the cooperation and the exchange of information between members of the MOU and with other regional port State control regimes.

During the seventeenth Committee meeting the Committee approved inclusion of the International Convention on Civil Liability for Bunkers Pollution Damage, 2001 (Bunkers Convention) and Protocol of 1992 to amend the International Convention on Civil Liability for Oil Pollution Damage, 1969 (CLC Protocol 1992), accordingly following are the relevant instruments on which regional port State control is based:

- The International Convention on Load Lines, 1966;
- The International Convention for the Safety of Life at Sea, 1974 (SOLAS 74);
- The International Convention for the Prevention of Pollution from Ships, 1973, as modified by the Protocol of 1978 relating thereto (MARPOL 73/78);
- The International Convention on Standards of Training, Certification and Watchkeeping for Seafarers, 1978 (STCW 78);
- The Convention on the International Regulations for Preventing Collisions at Sea, 1972;
- The International Convention on Tonnage Measurement of Ships, 1969;
- The Merchant Shipping (Minimum Standards) Convention, 1976 (ILO Convention No. 147),
- The Maritime Labour Convention, 2006 (MLC, 2006)
- The International Convention on the Control of Harmful Anti-fouling Systems on Ships 2001
- The International Convention on Civil Liability for Bunkers Pollution Damage, 2001 (Bunkers Convention)
- Protocol of 1992 to amend the International convention on Civil Liability for Oil Pollution Damage, 1969 (CLC Protocol 1992).

# Members, Observers & Observers Organisation

As of December 2014, there are seventeen countries which have become parties to the Memorandum. These are: Australia, Bangladesh, Comoros, Eritrea, France (La Reunion), India, Iran, Kenya, Maldives, Mauritius, Mozambique, Oman, Sri Lanka, South Africa, Sudan, Tanzania and Yemen.

The Observer States of the IOMOU are Ethiopia and Madagascar, and the Observer Organizations are Black Sea Memorandum of Understanding, Riyadh Memorandum of Understanding, the Paris Memorandum of Understanding (Paris MoU), Tokyo Memorandum of Understanding, West & Central Africa Memorandum of Understanding, the International Maritime Organisation, the International Labour Organization, United States Coast Guard and Equasis.

The Committee meetings are attended by the member Authorities as well as Observer States and Organizations.

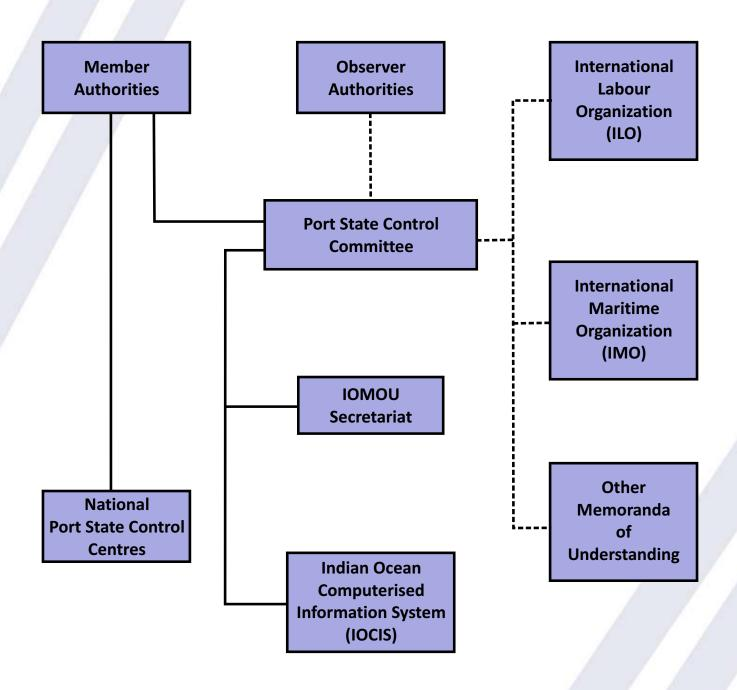


Vessel undergoing port State control Inspection



On-board training of PSCOs in South Africa during the Second Expert Mission Training.

# Organisational Structure Of The IOMOU



### IOMOU Secretariat

The Secretariat of the Indian Ocean Memorandum of Understanding is based at Goa in India. The Secretariat is governed by and accountable to the Committee of the IOMOU on Port State Control. It services the Committee meetings and assists the Committee in its activities.

The IOMOU Secretariat is headed by the Secretary, Mr. Dilip Mehrotra, assisted by Office Assistant Ms. Milan Sawant and Data Processor Mrs. Priyanka Sawant.

#### Contact Details:

#### **Postal Address:**

The Secretary
IOMOU Secretariat,
Ushakal, House No. 92,
Plot No. A-8,
Rangavi Estate, Dabolim
GOA - 403 801.
INDIA.

#### **Email Address:**

iomou1@dataone.in iomou.sec@nic.in

#### Website:

www.iomou.org

#### **Telephone:**

+91 832 2538 128/2538 398

#### Telefax:

+91 832 2538 127



Vessel undergoing port State control Inspection

### The Committee

The Indian Ocean Memorandum of Understanding on port State control held its Seventeenth Committee meeting in Muscat, Oman from 1 to 4 September, 2014. This meeting was hosted by the Maritime Affairs Sector, Ministry of Transport and Communication, Sultanate of Oman.

#### Representatives from the following IOMOU member States and observers attended the meeting:

Australia, Bangladesh, France (Reunion Island), India, Kenya, Mauritius, Maldives, Mozambique, Oman, South Africa, Sudan, Tanzania, Yemen, IOCIS Manager from the National Informatics Centre (NIC) and by the observers of United States Coast Guard (USCG) and Riyadh MoU.

The member Authorities of Comoros, Eritrea, Iran, and Sri Lanka and the observers of the International Labour Organisation (ILO), the International Maritime Organisation (IMO), Paris MoU and Tokyo MoU were not able to attend.

Mr. Francois BEAUGRAND presided over the Committee meeting as Chairman.



The participants during the Seventeenth Committee Meeting at Muscat, Oman

#### Important outcomes of the meeting included:

- 1. The Committee considered and adopted amendments to the Memorandum for inclusion of the International Convention on Civil Liability for Bunkers Pollution Damage, 2001 (Bunkers Convention) and Protocol of 1992 to amend the International Convention on Civil Liability for Oil Pollution Damage, 1969 (CLC Protocol 1992) as the relevant instruments under the IOMOU.
- 2. The Committee amended the detention review panel guidelines in order to have more transparency in the appeal procedures;
- 3. An interactive session was held with the industry representatives of ACS, IACS and INTERTANKO.
- 4. The Committee reviewed the achievement status of the adopted Strategic Plan for the IOMOU for the period 2013-18.
- 5. The Committee decided to have a seminar for the port State control officers of the region and Observers in the month of March 2015, to be hosted by the Authority of India.
- 6. The Committee decided to have further improvements in the text of PSC Manual.
- 7. Approved to participate in joint Concentrated Inspection Campaign with the Tokyo & Paris MoU's.
- 8. Further enhancement/ modifications to IOCIS approved during the seventeenth meeting.







Opening of the Seventeenth Committee Meeting at Muscat, Oman



Seventeenth Committee meeting in progress at Muscat, Oman









# Training and Seminars for Port State Control

The Second Expert Mission Training
Programme was organised by the
IOMOU Secretariat with the help of
Australia Maritime Safety Authority
(AMSA) under AusAID and AMSA
Public Sector Linkages Programme
(PSLP) for PSCOs under Indian
Ocean Region (IOR) and Tokyo MoU
Secretariat.

The course was hosted by the Authority of South Africa from 29 September to 10 October 2014, at Durban, South Africa.



Participants & experts during the Second Expert Mission Training Programme, at Durban, South Africa.





Class training during the Second Expert Mission Training Programme, at Durban, South Africa



Experts from Australia, Tokyo and New Zealand conducted Second Expert Mission Training Programme.



On-board training of PSCOs in South Africa during the Second Expert Mission Training



Experts addressing the PSCOs during the Second Expert Mission Training Programme, at Durban, South Africa









Host Authority presentation during the Second Expert Mission Training Programme

#### Trainings Sponsored by the International Maritime Organization.

One PSCO from Sudan was nominated to attend the Expert Training on Safety and Environment for port State control officers in the Hague, the Netherlands, from 4 to 7 March 2014. The course was sponsored by the IMO and conducted by the Paris MoU.

One PSCO from Bangladesh was nominated to attend the Expert training course on port State control jointly organized by the Viña del Mar Agreement and Tokyo MoU, Buenos Aires, Argentina, from 10 to 21 March 2014. The training course was hosted by the Vina del Mar Agreement and organized by the Tokyo MoU.

One PSCO from Sudan attended the Specialized training course on the Inspection of tankers for port State control officers, organized by the Paris MoU, in the Hague, the Netherlands, from 15 to 18 April 2014, at their own cost.

One PSCO from India was nominated to attend the 4th General Training Course (GTC4) for PSCOs in Yokohama, Japan. The course was sponsored by the IMO and conducted by the Tokyo MoU from 25 August to 19 September 2014.



Vessel undergoing port State control Inspection

# Port State Control Deficiencies



Crew cabin bulkhead penetrated



Corroded ship side boiler blow down valve



Float seized

# Co-operation with Other Regional MoU's

Considering the importance of inter-regional co-operation and harmonisation, IOMOU participated in the Concentrated Inspection Campaign (CIC) on STCW Hours of Rest jointly with the Paris & Tokyo MoUs in 2014. All the CIC inspections were recorded in the Indian Ocean Computerised Information System (IOCIS) for the information of all interested parties. The Committee has decided to participate in other joint CIC as and when conducted by the Paris & Tokyo MoUs.

During the year, Observer status was granted to the IOMOU by the Paris MoU and Paris MoU was granted Observer status by the IOMOU.

The IOMOU realized the need for this co-operation right from its inception and obtained the Observer status with the Tokyo MoU. It continues to maintain this status by attending their Committee meetings and other activities.

In a similar spirit the IOMOU has granted Observer status to the MoUs as indicated under the list of Observers.

The representatives of the Secretariat attend each other's Committee meetings depending upon their own programmes. During the year the Secretary was invited to attend the following meetings:

Mediterranean MoU Abuja MoU Tokyo MoU Riyadh MoU

The Secretary attended the first session of the Sub-Committee on Implementation of IMO Instruments held at IMO Headquarters, London from 14 to 18 July 2014 and the 25<sup>th</sup> meeting of the Tokyo MoU Committee held in Queenstown, New Zealand from 10 to 13 November 2014.



Vessel undergoing port State control Inspection

# Status Of The Relevant Instruments

#### STATUS OF RELEVANT INSTRUMENT (Date of Deposit of Instruments) As on 31 December 2014

| - /       | -//          |                              |                               |                         |            |                  |                  |             |            |            |            |                           |
|-----------|--------------|------------------------------|-------------------------------|-------------------------|------------|------------------|------------------|-------------|------------|------------|------------|---------------------------|
| Sr.<br>No | Authority    | TONNAGE<br>CONVEN<br>TION 69 | LOADLINE<br>CONVEN<br>TION 66 | LOAD LINE<br>PROT<br>88 | SOLAS 74   | SOLAS<br>PROT 78 | SOLAS<br>PROT 88 | STCW 78     | AFS 2001   | COLREG 72  | BWM        | ILO 147/<br>MLC 2006*     |
| 1         | Australia    | 21.05.1982                   | 29.07.1968                    | 07.02.1997              | 17.08.1983 | 17.08.1983       | 07.02.1997       | 07.11.1983  | 09.01.2007 | 29.02.1980 | -          | 21.12.2011                |
|           |              |                              |                               |                         |            |                  |                  |             |            |            |            |                           |
| 2         | Bangladesh   | 06.11.1981                   | 10.05.1978                    | 18.12.2002              | 06.11.1981 | -                | 18.12.2002       | 06.11.1981  | -          | 10.05.1978 | -          | 06.11.2014                |
| 3         | Comoros      | 22.11.2000                   | 22.11.2000                    | _                       | 22.11.2000 | 22.11.2000       | _                | 22.11.2000  | _          | 22.11.2000 | _          | _                         |
|           |              |                              |                               |                         |            |                  |                  |             |            |            |            |                           |
| 4         | Eritrea      | 22.04.1996                   | 22.04.1996                    | 04.02.2000              | 22.04.1996 | -                | 04.02.2000       | 22.04.1996  | -          | 22.04.1996 | -          | -                         |
|           |              |                              |                               |                         |            |                  |                  |             |            |            |            | 02.05.1978/               |
| 5         | France       | 31.10.1980                   | 30.11.1966                    | 05.10.1990              | 25.05.1977 | 21.12.1979       | 28.02.1992       | 11.07.1980  | 12.03.2007 | 10.05.1974 | 24.09.2008 | 28.02.2013                |
| 6         | India        | 26.05.1977                   | 19.04.1968                    | 10.08.2000              | 16.06.1976 | 03.04.1986       | 22.08.2000       | 16.11.1984  | _          | 30.05.1973 | -          | 26.09.1996                |
|           |              |                              |                               |                         |            |                  |                  |             |            |            |            |                           |
| 7         | Iran         | 28.12.1973                   | 05.10.1973                    | 31.10.2006              | 17.10.1994 | 31.08.2000       | 31.10.2006       | 01.08.1996  | 06.04.2011 | 17.01.1989 | 06.04.2011 | 11.06.2014                |
| _         |              |                              |                               |                         |            |                  |                  |             |            |            |            |                           |
| 8         | Kenya        | 15.12.1992                   | 12.09.1975                    | -                       | 21.07.1999 | -                | -                | 15.12.1992  | -          | 15.12.1992 | 14.01.2008 | 31.07.2014                |
| 9         | Maldives     | 02.06.1983                   | 29.01.1968                    | -                       | 14.01.1981 | -                | 20.05.2005       | 22.01.1987  | -          | 14.01.1981 | 22.06.2005 | 07.10.2014                |
|           |              |                              |                               |                         |            |                  |                  |             |            |            |            |                           |
| 10        | Mauritius    | 11.10.1988                   | 11.10.1988                    | 17.12.2002              | 01.02.1988 | -                | 17.12.2002       | 04.07.1991  | -          | 26.05.1989 | -          | 30.05.2014                |
| 44        | Mozambigua   | 20.40.4004                   | 20.40.4004                    |                         | 00 40 4000 |                  |                  | 45 44 4005  |            | 20.40.4004 |            |                           |
| 11        | Mozambique   | 30.10.1991                   | 30.10.1991                    | -                       | 23.12.1996 | -                | -                | 15.11.1985  | -          | 30.10.1991 |            | -                         |
| 12        | Oman         | 24.09.1990                   | 20.08.1975                    | 17.06.1991              | 25.04.1985 | 25.04.1985       | 17.06.1991       | 24.09.1990  | -          | 25.04.1985 | -          | - //                      |
|           |              |                              |                               |                         |            |                  |                  |             |            |            |            |                           |
| 13        | South Africa | 24.11.1982                   | 14.12.1966                    | -                       | 23.05.1980 | 11.01.1982       | -                | 27.07.1983  | 02.07.2008 | 20.12.1976 | 15.04.2008 | 20.06.2013                |
| 14        | Sri Lanka    | 11.03.1992                   | 10.05.1974                    | _                       | 30.08.1983 | _                | _                | 22.01.1987  | _          | 04.01.1978 | - /        |                           |
| 14        | SII Lalika   | 11.00.1992                   | 10.00.1974                    | _                       | 30.00.1303 | _                | _                | 22.01.1907  | _          | 04.01.1970 | - 4        |                           |
| 15        | Sudan        | 21.05.2002                   | 26.09.1991                    | -                       | 15.05.1990 | -                | -                | 26.02.1997  | -          | 11.03.2003 | A          | -/-                       |
|           |              |                              |                               |                         |            |                  |                  |             |            |            |            |                           |
| 16        | Tanzania     | 28.03.2001                   | 28.02.1989                    | -                       | 28.03.2001 | -                | -                | 27.10.1982  | -          | 16.05.2006 | -          | /. = //                   |
| 17        | Yemen        | 06.03.1979                   | 06.03.1979                    | 11.01.2012              | 06.03.1979 | _                | 11.01.2012       | 14.02.2005  | _          | 06.03.1979 | -/         | <u>/</u>                  |
|           | 1011011      | 33.00.1070                   | 33.00.1070                    | .1.01.2012              | 33.00.1070 |                  | .1.01.2012       | . 1.02.2000 |            | 33.00.1070 |            |                           |
| Entry in  | to force     | 18.07.1982                   | 21.07.1968                    | 03.02.2000              | 25.05.1980 | 01.05.1981       | 03.02.2000       | 28.04.1984  | 17.09.2008 | 15.07.1977 | -          | 28.11.1981/<br>20.08.2013 |
|           |              |                              |                               |                         |            |                  |                  |             |            |            |            |                           |

### IOCIS / Website

Following enhancement/modification have been made in the IOMOU website/IOCIS:

- 1. The approved new format of the website has been implemented on August 2014.
- 2. Underperforming ships list and detention list are available on the website for public.
- 3. Data with respect to Date keel laid, IMO No. Name of the Ship, Flag, Call sign, Type of ship has been updated in master database of IOCIS.
- 4. The Ship alert facility has been provided to the PSCOs on the IOCIS.

Data exchange agreement between Information Handling System (IHS) has been renewed for one year with effect from 07.02.2014. Data exchange with Equasis, IHS and Lloyds List (LLG) is being carried out. With respect to the data transfer to the International Maritime Organization (IMO) under GISIS, the data transfer process is under final stage.

Further enhancements and modification have been approved during the seventeenth Committee Meeting. The IOCIS and the website are maintained by the National Informatics Centre, Government of India. The Secretariat is in continuous contact with the Manager of the IOCIS. The web-site http://www.iomou.org is being visited by many to gather information on PSC inspections in the Indian Ocean region. The yearly statistical analysis of the use of the website is as given below:

| Month  | Hits     | Visits | Page views | Kbytes sent |
|--------|----------|--------|------------|-------------|
| Jan-14 | 60165    | 5677   | 20267      | 1425823     |
| Feb-14 | 170798   | 5668   | 21495      | 1482631     |
| Mar-14 | 816830   | 9730   | 690609     | 3742354     |
| Apr-14 | 1116643  | 10861  | 980414     | 5667826     |
| May-14 | 1043126  | 11262  | 929646     | 5746688     |
| Jun-14 | 1097434  | 10689  | 976025     | 5630297     |
| Jul-14 | 1087703  | 11987  | 955674     | 6009068     |
| Aug-14 | 1006914  | 13015  | 865374     | 6222456     |
| Sep-14 | 1152896  | 13774  | 1016901    | 5815372     |
| Oct-14 | 1174516  | 12770  | 1048760    | 6379006     |
| Nov-14 | 1066429  | 12798  | 942636     | 7030373     |
| Dec-14 | 1078810  | 13296  | 958972     | 8157728     |
| Total  | 10872264 | 131527 | 9406773    | 63309622    |

#### STATUS OF MARPOL 78/78 (Date of Deposit of Instruments) As on 31 December 2014

| Sr. No | Authority    | Annex I & II | Annex III  | Annex IV   | Annex V       | Annex VI   |
|--------|--------------|--------------|------------|------------|---------------|------------|
|        | Australia    | 14.10.1987   | 10.10.1994 | 27.02.2004 | 14.08.1990    | 07.08.2007 |
| 1      | Australia    | 14.10.1967   | 10.10.1994 | 27.02.2004 | 14.06.1990    | 07.08.2007 |
| 2      | Bangladesh   | 18.12.2002   | 18.12.2002 | 18.12.2002 | 18.12.2002    | 18.12.2002 |
| 2      | Bangladesh   | 10.12.2002   | 10.12.2002 | 10.12.2002 | 10.12.2002    | 10.12.2002 |
| 3      | Comoros      | 22.11.2000   | 22.11.2000 | 22.11.2000 | 22.11.2000    | _          |
| 3      | Comoros      | 22.11.2000   | 22.11.2000 | 22.11.2000 | 22.11.2000    |            |
| 4      | Eritrea      | _            | _          | _          | _             | _          |
|        | Liniou       |              |            |            |               |            |
| 5      | France       | 25.09.1981   | 25.09.1981 | 25.09.1981 | 25.09.1981    | 15.07.2005 |
|        |              |              |            |            |               |            |
| 6      | India        | 24.09.1986   | 11.06.2003 | 11.06.2003 | 11.06.2003    | 23.11.2011 |
|        |              |              |            |            |               |            |
| 7      | Iran         | 25.10.2002   | 29.05.2009 | 29.05.2009 | 25.10.2002    | 29.05.2009 |
|        |              |              |            |            |               |            |
| 8      | Kenya        | 15.12.1992   | 15.12.1992 | 15.12.1992 | 15.12.1992    | 14.01.2008 |
|        |              |              |            |            |               |            |
| 9      | Maldives     | 20.05.2005   | _          | _          | 20.05.2005    | _          |
|        |              |              |            |            |               |            |
| 10     | Mauritius    | 06.04.1995   | 06.04.1995 | 06.04.1995 | 06.04.1995    | _          |
|        |              |              |            |            |               |            |
| 11     | Mozambique   | 09.11.2005   | 09.11.2005 | 09.11.2005 | 09.11.2005    | _          |
|        |              |              |            |            |               |            |
| 12     | Oman         | 13.03.1984   | 13.03.1984 | 13.03.1984 | 13.03.1984    | _          |
|        |              |              |            |            |               |            |
| 13     | South Africa | 28.11.1984   | 05.02.1997 |            | 13.05.1992    | - /        |
|        |              |              |            |            |               |            |
| 14     | Sri Lanka    | 24.06.1997   | 24.06.1997 | 24.06.1997 | 24.06.1997    | +          |
|        |              |              |            |            |               |            |
| 15     | Sudan        | _            | _          | _          | _             | A - V      |
|        |              |              |            |            |               |            |
| 16     | Tanzania     | 23.07.2008   | 23.07.2008 | 23.07.2008 | 23.07.2008    |            |
|        |              |              |            |            |               |            |
| 17     | Yemen        | _            | _          | _          | <del></del> / | / -/       |
|        |              |              |            |            |               |            |
| F-4    | to force     | 02.10.1983   | 01.07.1992 | 27.09.2003 | 31.12.1988    | 19.05.2005 |

### **Statistics**

A total of 6059 inspections were carried out in 2014. Out of these 6059 inspections, 3469 inspections had deficiencies and the total numbers of deficiencies were 16856.

Serious deficiencies noted by PSCOs led to the detention of 379 ships. The detentions allow for the rectification of the serious deficiencies prior to the ships departure; the overall detention percentage for the year is 6.26%. There is increase in total number of inspections in 2014, compared with those in 2013; whereas, the detention percentage decreased from 7.07% recorded in 2013.

The average number of deficiencies per inspection in 2014 (2.78) has slightly increased compared to the previous year (2.58).

The information given in the following tables and charts represents the port State control activities of Australia, Bangladesh, France, India, Iran, Kenya, Maldives, Oman, Sri Lanka, South Africa, Sudan & Yemen. The rest of the member Authorities are trying to overcome the difficulties in carrying out their PSC Inspection activities.

It should be noted that Australia, is a member of both the Tokyo MOU and the Indian Ocean MOU. South Africa is a member of the Abuja MoU and Indian Ocean MOU, Oman is the member of Riyadh MoU and the Indian Ocean MOU. Each record their PSC data with both MoUs and so when considering a world picture of statistics, this duplication of data should be taken into account<sup>1</sup>.

A joint CIC on STCW Hours of Rest was held jointly with the Paris and the Tokyo MoUs in 2014. The consolidated report on CIC activities in the Indian Ocean region is provided in this Annual Report.

# Port State Control Inspection Activities

#### **STATISTICS FOR 2014**

#### PORT STATE CONTROL INSPECTIONS CARRIED OUT BY AUTHORITIES

| Authority                 | Number of<br>Inspections | Number of<br>Inspections<br>with<br>deficiencies | Number of<br>Deficiencies | Number of<br>Detentions | Detention<br>Percentage |
|---------------------------|--------------------------|--|---------------------------|-------------------------|-------------------------|
| Australia <sup>1</sup>    | 3742                     | 2357   | 10892                     | 269                     | 7.19                    |
| Bangladesh                | 7                        | 0  | 0                         | 0                       | 0.00                    |
| France                    | 47                       | 27   | 135                       | 0                       | 0.00                    |
| India                     | 654                      | 531  | 3225                      | 53                      | 8.10                    |
| Iran                      | 470                      | 258  | 1266                      | 36                      | 7.66                    |
| Kenya                     | 466                      | 122  | 554                       | 11                      | 2.36                    |
| Maldives                  | 2                        | 1  | 5                         | 0                       | 0.00                    |
| Oman <sup>1</sup>         | 90                       | 43   | 186                       | 3                       | 3.33                    |
| South Africa <sup>1</sup> | 310                      | 74   | 331                       | 7                       | 2.26                    |
| Sri Lanka                 | 1                        | 0  | 0                         | 0                       | 0.00                    |
| Sudan                     | 169                      | 36   | 169                       | 0                       | 0.00                    |
| Yemen                     | 101                      | 20   | 93                        | 0                       | 0.00                    |
| Total                     | 6059                     | 3469   | 16856                     | 379                     | 6.26                    |

<sup>&</sup>lt;sup>1</sup>See comment on page 17 regarding Australia, South Africa, and Oman data duplication between IOMOU and Tokyo, Abuja and Riyadh MoUs.

Table: 1.

#### **Deficiencies by Type of Ship**

| Type of Ship                      | Number<br>of<br>Inspections | Number of<br>Inspections<br>with<br>Deficiencies | Number of<br>Deficiencies | Number of Detentions | Detention<br>Percentage | Percentage of<br>Inspections<br>with<br>Deficiencies |
|-----------------------------------|-----------------------------|--|---------------------------|----------------------|-------------------------|--|
| Bulk Carrier                      | 3188                        | 1936   | 9012                      | 191                  | 5.99                    | 60.73  |
| Chemical Tanker                   | 334                         | 162  | 729                       | 10                   | 2.99                    | 48.5   |
| Combination Carrier               | 3                           | 1  | 1                         | 0                    | 0                       | 33.33  |
| Container Ship                    | 731                         | 331  | 1542                      | 38                   | 5.2                     | 45.28  |
| Gas Carrier                       | 80                          | 34   | 105                       | 3                    | 3.75                    | 42.5   |
| General Cargo / Multipurpose ship | 539                         | 387  | 2392                      | 61                   | 11.32                   | 71.8   |
| Heavy Load Carrier                | 55                          | 34   | 135                       | 4                    | 7.27                    | 61.82  |
| High Speed Passenger Craft        | 2                           | 2  | 24                        | 0                    | 0                       | 100  |
| Livestock Carrier                 | 73                          | 64   | 428                       | 7                    | 9.59                    | 87.67  |
| MODU or FPSO                      | 3                           | 1  | 5                         | 1                    | 33.33                   | 33.33  |
| NLS Tanker *                      | 26                          | 13   | 56                        | 1                    | 3.85                    | 50   |
| Offshore Service Vessel           | 62                          | 32   | 222                       | 7                    | 11.29                   | 51.61  |
| Oil Tanker                        | 362                         | 142  | 542                       | 13                   | 3.59                    | 39.23  |
| Other Types of Ship               | 56                          | 43   | 310                       | 11                   | 19.64                   | 76.79  |
| Passenger Ship                    | 44                          | 29   | 131                       | 3                    | 6.82                    | 65.91  |
| Refrigerated Cargo Carrier        | 32                          | 13   | 68                        | 1                    | 3.13                    | 40.63  |
| Ro-Ro Cargo Ship                  | 98                          | 27   | 165                       | 5                    | 5.1                     | 27.55  |
| Ro-Ro Passenger Ship              | 10                          | 5  | 23                        | 0                    | 0                       | 50   |
| Special Purpose Ship              | 8                           | 6  | 31                        | 0                    | 0                       | 75   |
| Tugboat                           | 91                          | 66   | 403                       | 12                   | 13.19                   | 72.53  |
| Vehicle Carrier                   | 205                         | 100  | 328                       | 9                    | 4.39                    | 48.78  |
| Woodchip Carrier                  | 57                          | 41   | 204                       | 2                    | 3.51                    | 71.93  |
| Total                             | 6059                        | 3469   | 16856                     | 379                  |                         |  |

<sup>\*</sup> Earlier known to be Tanker not otherwise specified.

Table: 2.

#### **Deficiencies by Flag**

| Flag                       | Number<br>of<br>Inspections | Number of<br>Inspections<br>with<br>Deficiencies | Number of<br>Deficiencies | Number of<br>Detentions | Detention<br>Percentage |
|----------------------------|-----------------------------|--|---------------------------|-------------------------|-------------------------|
| Antigua and Barbuda        | 126                         | 81   | 430                       | 17                      | 13.49                   |
| Bahamas                    | 198                         | 109  | 503                       | 12                      | 6.06                    |
| Bangladesh                 | 19                          | 19   | 214                       | 6                       | 31.58                   |
| Barbados                   | 9                           | 4  | 34                        | 2                       | 22.22                   |
| Belgium                    | 7                           | 4  | 35                        | 0                       | 0.00                    |
| Belize                     | 19                          | 15   | 127                       | 4                       | 21.05                   |
| Bermuda (UK)               | 16                          | 8  | 22<br>6                   | 0                       | 0.00                    |
| Bolivia<br>Cambodia        | 2                           | 2  | 69                        | 0 1                     | 0.00<br>25.00           |
| Cayman Islands (UK)        | 31                          | 10   | 25                        | 0                       | 0.00                    |
| China                      | 157                         | 89   | 319                       | 2                       | 1.27                    |
| Comoros                    | 2                           | 0  | 0                         | 0                       | 0.00                    |
| Cook Islands               | 9                           | 7  | 28                        | 1                       | 11.11                   |
| Croatia                    | 5                           | 3  | 8                         | 0                       | 0.00                    |
| Curacao (NL)*              | 3                           | 2  | 10                        | 0                       | 0.00                    |
| Cyprus                     | 131                         | 89   | 434                       | 10                      | 7.63                    |
| Denmark                    | 34                          | 18   | 77                        | 1                       | 2.94                    |
| Dominica                   | 4                           | 2  | 35                        | 2                       | 50.00                   |
| Egypt                      | 8                           | 6  | 40                        | 1                       | 12.50                   |
| Estonia                    | 2                           | 2  | 27                        | 1                       | 50.00                   |
| Ethiopia                   | 3                           | 2  | 4                         | 0                       | 0.00                    |
| France                     | 5                           | 1  | 1                         | 0                       | 0.00                    |
| Germany                    | 12<br>25                    | 3  | 7                         | 0                       | 0.00                    |
| Gibraltar (UK) Greece      | 101                         | 9<br>51  | 49<br>199                 | 0<br>11                 | 0.00<br>10.89           |
| Hong Kong, China           | 669                         | 384  | 1526                      | 22                      | 3.29                    |
| Honduras                   | 1                           | 1  | 9                         | 1                       | 100.00                  |
| India                      | 21                          | 9  | 53                        | 1                       | 4.76                    |
| Indonesia                  | 17                          | 17   | 204                       | 10                      | 58.82                   |
| Iran                       | 9                           | 7  | 92                        | 2                       | 22.22                   |
| Isle of Man (UK)           | 86                          | 41   | 150                       | 2                       | 2.33                    |
| Italy                      | 40                          | 19   | 56                        | 1                       | 2.50                    |
| Jamaica                    | 1                           | 1  | 6                         | 1                       | 100.00                  |
| Japan                      | 73                          | 32   | 92                        | 2                       | 2.74                    |
| Jordan                     | 4                           | 3  | 17                        | 1                       | 25.00                   |
| Kiribati                   | 1                           | 1  | 7                         | 0                       | 0.00                    |
| Korea, Democratic People's | _                           | _  |                           | 1/6                     | 7                       |
| Republic                   | 3                           | 3  | 21                        | 0                       | 0.00                    |
| Korea, Republic of         | 88<br>5                     | 55   | 241                       | 4                       | 4.55                    |
| Kuwait                     |                             | 4  | 20                        | 0                       | 0.00                    |
| Liberia                    | 652                         | 325  | 1395                      | 38                      | 5.83                    |

<sup>\*</sup> Flag Netherland Antilles changed to Curacao with effect from 10.10.2010.

Table: 2 (Contd.)

### **Deficiencies by Flag**

| Flag                             | Number<br>of<br>Inspections | Number of<br>Inspections<br>with<br>Deficiencies | Number of<br>Deficiencies | Number of<br>Detentions | Detention<br>Percentage |
|----------------------------------|-----------------------------|--|---------------------------|-------------------------|-------------------------|
| Lithuania                        | 1                           | 0  | 0                         | 0                       | 0.00                    |
| Luxembourg                       | 12                          | 5  | 23                        | 1                       | 8.33                    |
| Malaysia                         | 19                          | 13   | 73                        | 2                       | 10.53                   |
| Malta                            | 302                         | 177  | 754                       | 15                      | 4.97                    |
| Maldives                         | 2                           | 2  | 30                        | 1                       | 50.00                   |
| Marshall Islands                 | 517                         | 266  | 1106                      | 21                      | 4.06                    |
| Mauritius                        | 4                           | 2  | 8                         | 0                       | 0.00                    |
| Moldova                          | 8                           | 7  | 69                        | 2                       | 25.00                   |
| Mongolia                         | 4                           | 4  | 31                        | 2                       | 50.00                   |
| Montenegro                       | 1                           | 0  | 0                         | 0                       | 0.00                    |
| Myanmar                          | 2                           | 2  | 13                        | 0                       | 0.00                    |
| Netherlands                      | 46                          | 26   | 79                        | 0                       | 0.00                    |
| New Zealand                      | 2                           | 1  | 5                         | 0                       | 0.00                    |
| Norway                           | 76                          | 32   | 91                        | 2                       | 2.63                    |
| Pakistan                         | 1                           | 1  | 2                         | 0                       | 0.00                    |
| Palau                            | 3                           | 3  | 40                        | 2                       | 66.67                   |
| Panama                           | 1492                        | 929  | 4922                      | 109                     | 7.31                    |
| Papua New Guinea                 | 8                           | 8  | 54                        | 2                       | 25.00                   |
| Philippines                      | 50                          | 34   | 183                       | 3                       | 6.00                    |
| Portugal                         | 9                           | 6  | 41                        | 1                       | 11.11                   |
| Qatar                            | 3                           | 2  | 6                         | 1                       | 33.33                   |
| Saint Kitts and Nevis            | 7                           | 6  | 72                        | 4                       | 57.14                   |
| Saint Vincent and the Grenadines | 46                          | 25   | 119                       | 2                       | 4.35                    |
| Samoa                            | 2                           | 2  | 21                        | 0                       | 0.00                    |
| Saudi Arabia                     | 14                          | 5  | 19                        | 0                       | 0.00                    |
| Sierra Leone                     | 9                           | 8  | 82                        | 4                       | 44.44                   |
| Singapore                        | 562                         | 298  | 1387                      | 23                      | 4.09                    |
| Sri Lanka                        | 1                           | 1  | 13                        | 1                       | 100.00                  |
| Sweden                           | 9                           | 3  | 14                        | 1                       | 11.11                   |
| Switzerland                      | 13                          | 9  | 47                        | 1                       | 7.69                    |
| Taiwan, China                    | 14                          | 11   | 38                        | 0                       | 0.00                    |
| Tanzania                         | 19                          | 13   | 171                       | 7                       | 36.84                   |
| Thailand                         | 19                          | 15   | 53                        | 0                       | 0.00                    |
| Togo                             | 17                          | 11   | 135                       | 1                       | 5.88                    |
| Tonga                            | 2                           | 2  | 13                        | 0                       | 0.00                    |
| Turkey                           | 26                          | 14   | 80                        | 1                       | 3.85                    |
| Tuvalu                           | 17                          | 9  | 94                        | 3                       | 17.65                   |
| United Arab Emirates             | 4                           | 2  | 20                        | 1                       | 25.00                   |
| United Kingdom                   | 43                          | 22   | 75                        | 3                       | 6.98                    |
| United States of America         | 13                          | 3  | 19                        | 0                       | 0.00                    |
| Vanuatu                          | 21                          | 12   | 55                        | 2                       | 9.52                    |
| Viet Nam                         | 36                          | 36   | 207                       | 5                       | 13.89                   |
| Total                            | 6059                        | 3469   | 16856                     | 379                     |                         |

Table: 3.

### **Deficiencies by Categories**

| Code | Nature of Deficiencies                           | Number of Deficiencies | Percentage |
|------|--|------------------------|------------|
| 011  | Certificate & Documentation - Ship Certificates  | 415                    | 2.46       |
| 012  | Certificate & Documentation - Crew Certificates  | 324                    | 1.92       |
| 013  | Certificate & Documentation - Documents          | 831                    | 4.93       |
| 021  | Structural Conditions                            | 453                    | 2.69       |
| 031  | Water/Weathertight conditions                    | 888                    | 5.27       |
| 041  | Emergency Systems                                | 878                    | 5.21       |
| 051  | Radio Communications                             | 665                    | 3.95       |
| 061  | Cargo operations including equipment             | 201                    | 1.19       |
| 071  | Fire safety                                      | 2474                   | 14.68      |
| 081  | Alarms   | 139                    | 0.82       |
| 091  | Living Conditions                                | 167                    | 0.99       |
| 092  | Working Conditions                               | 916                    | 5.43       |
| 101  | Safety of Navigation                             | 2626                   | 15.58      |
| 111  | Life saving appliances                           | 1710                   | 10.14      |
| 121  | Dangerous goods                                  | 20                     | 0.12       |
| 131  | Propulsion and auxiliary machinery               | 801                    | 4.75       |
| 141  | Pollution prevention - Marpol Annex I            | 283                    | 1.68       |
| 143  | Pollution prevention - Marpol Annex III          | 10                     | 0.06       |
| 144  | Pollution prevention - Marpol Annex IV           | 293                    | 1.74       |
| 145  | Pollution prevention - Marpol Annex V            | 204                    | 1.21       |
| 146  | Pollution prevention - Marpol Annex VI           | 110                    | 0.65       |
| 151  | ISM  | 766                    | 4.54       |
| 161  | ISPS   | 82                     | 0.49       |
| 181  | Minimum requirements for seafarers               | 31                     | 0.18       |
| 182  | Labour Conditions - Conditions of employment     | 188                    | 1.12       |
| 183  | Accommodation recreational facilities F and C    | 563                    | 3.34       |
| 184  | Health protection, medical care, social security | 533                    | 3.16       |
| 991  | Other  | 285                    | 1.69       |
|      | Total  | 16856                  |            |

Table: 4

#### **Deficiencies by Recognised Organisation**

| Recognised Organisation                      | Abbreviation | Number of<br>Inspections | Number of<br>Inspections<br>with<br>Deficiencies | Number of<br>Detentions* | Detention<br>Percentage |
|--|--------------|--------------------------|--|--------------------------|-------------------------|
| American Bureau of Shipping                  | ABS          | 602                      | 317  | 27                       | 4.49                    |
| American Register of Shipping                | AMRS         | 3                        | 1  | 0                        | 0.00                    |
| Asia Classification Society                  | ACS          | 2                        | 2  | 2                        | 100.00                  |
| Biro Klasifikasi Indonesia                   | BKI          | 2                        | 2  | 1                        | 50.00                   |
| Bureau Veritas                               | BV           | 658                      | 418  | 49                       | 7.45                    |
| China Classification Society                 | CCS          | 367                      | 202  | 12                       | 3.27                    |
| Columbus American Register                   | COLAMREG     | 2                        | 1  | 0                        | 0.00                    |
| CR Classification Society                    | CRCS         | 6                        | 4  | 0                        | 0.00                    |
| Croatian Register of Shipping                | CRS          | 3                        | 1  | 0                        | 0.00                    |
| Det Norske Veritas                           | DNV          | 285                      | 122  | 11                       | 3.86                    |
| DNV GL AS                                    | DNVGL        | 467                      | 288  | 48                       | 10.28                   |
| Dromon Bureau of Shipping                    | DBS          | 10                       | 7  | 1                        | 10.00                   |
| Germanischer Lloyd                           | GL           | 378                      | 163  | 19                       | 5.03                    |
| Indian Register of Shipping                  | IRS          | 20                       | 12   | 3                        | 15.00                   |
| Intermaritime Certification Services S.A     | ICS          | 1                        | 1  | 1                        | 100.00                  |
| International Naval Surveys Bureau           | INSB         | 9                        | 6  | 2                        | 22.22                   |
| International Register of Shipping           | IS           | 12                       | 12   | 7                        | 58.33                   |
| Iranian Classification Society               | IRCS         | 5                        | 3  | 0                        | 0.00                    |
| Isthmus Bureau of Shipping, S.A              | IBS          | 3                        | 3  | 1                        | 33.33                   |
| Korean Classification Society                | KCS          | 3                        | 3  | 0                        | 0.00                    |
| Korean Register of Shipping                  | KRS          | 337                      | 199  | 15                       | 4.45                    |
| Lloyd's Register                             | LR           | 770                      | 436  | 40                       | 5.19                    |
| Macosnar Corporation                         | MC           | 1                        | 1  | 1                        | 100.00                  |
| Maritime Bureau of Shipping                  | MBS          | 7                        | 6  | 2                        | 28.57                   |
| Maritime Lloyd Ltd.Georgia                   | MLG          | 1                        | 1  | 0                        | 0.00                    |
| National Shipping Adjusters Inc              | NASHA        | 1                        | 1  | 1                        | 100.00                  |
| Nippon Kaiji Kyokai                          | NKK          | 1858                     | 1097   | 108                      | 5.81                    |
| No Class                                     | NOCL         | 3                        | 2  | 1                        | 33.33                   |
| Other **                                     | OTHER        | 21                       | 16   | 5                        | 23.81                   |
| Overseas Marine Certification Services, Inc. | OMCS         | 1                        | 1  | 1                        | 100.00                  |
| Panama Maritime Documentation Services       | PMDS         | 3                        | 3  | 3                        | 100.00                  |
| Panama Register Corporation                  | PRC          | 1                        | 0  | 0                        | 0.00                    |
| Phoenix Register of Shipping S.A.            | PHRS         | 1                        | 1  | 1                        | 100.00                  |
| Polski Rejestr Statkow                       | PRS          | 7                        | 6  | 0                        | 0.00                    |
| Registro Italiano Navale                     | RINA         | 155                      | 88   | 10                       | 6.45                    |
| Russian Maritime Register of Shipping        | RMRS         | 15                       | 5  | 1                        | 6.67                    |
| Ship Classification Society of Malaysia      | SCM          | 1                        | 1  | 0                        | 0.00                    |
| SingClass International Pte Ltd.             | SCI          | 1                        | 1  | 1                        | 100.00                  |
| Turkish Lloyd                                | TL           | 1                        | 0  | 0                        | 0.00                    |
| Venezuelan Register of Shipping              | VRS          | 2                        | 2  | 0                        | 0.00                    |
| Viet Nam Register                            | VR           | 34                       | 34   | 5                        | 14.71                   |
| Total  |              | 6059                     | 3469   | 379                      |                         |

Note: \*

<sup>\*</sup> Deficiencies for which a ship is detained may not necessarily be related to the matters covered by the certificates issued by the Recognised Organisation.

<sup>\*\*</sup> Inspection classed with SAMSA, Pervices, Intertek Martime Bureau (ITMB), Maritime Register, Guardian Bureau of Shipping, Caspian Register of Shipping, BRS, etc. are included in this RO.

Table: 5

### **Comparison of Inspections and Deficiencies per Ship Type**

| Type of Ship                      | Nu   | mber of | Inspecti | ons   | Number of Inspections<br>with Deficiencies |      |      | 3-year<br>average |            |
|-----------------------------------|------|---------|----------|-------|--|------|------|-------------------|------------|
| Type of only                      |      | Υe      | ar       |       |  | Ye   | ar   |                   | percentage |
|                                   | 2012 | 2013    | 2014     | Total | 2012                                       | 2013 | 2014 | Total             | ,          |
| Bulk Carrier                      | 2615 | 2766    | 3188     | 8569  | 1493                                       | 1586 | 1936 | 5015              | 58.52      |
| Chemical Tanker                   | 306  | 315     | 334      | 955   | 150  | 154  | 162  | 466               | 48.80      |
| Combination Carrier               | 0    | 0       | 3        | 3     | 0  | 0    | 1    | 1                 | 33.33      |
| Container Ship                    | 524  | 566     | 731      | 1821  | 256  | 281  | 331  | 868               | 47.67      |
| Gas Carrier                       | 74   | 75      | 80       | 229   | 22   | 36   | 34   | 92                | 40.17      |
| General Cargo / Multipurpose Ship | 579  | 572     | 539      | 1690  | 425  | 392  | 387  | 1204              | 71.24      |
| Heavy Load Carrier                | 56   | 60      | 55       | 171   | 38   | 36   | 34   | 108               | 63.16      |
| High Speed Passenger Craft        | 0    | 1       | 2        | 3     | 0  | 1    | 2    | 3                 | 100.00     |
| Livestock Carrier                 | 29   | 44      | 73       | 146   | 22   | 40   | 64   | 126               | 86.30      |
| MODU & FPSO                       | 4    | 0       | 3        | 7     | 4  | 0    | 1    | 5                 | 71.43      |
| NLS Tanker*                       | 17   | 15      | 26       | 58    | 8  | 8    | 13   | 29                | 50.00      |
| Offshore Service Vessel           | 45   | 49      | 62       | 156   | 28   | 29   | 32   | 89                | 57.05      |
| Oil Tanker                        | 360  | 323     | 362      | 1045  | 130  | 137  | 142  | 409               | 39.14      |
| Other Type of Ship                | 26   | 42      | 56       | 124   | 19   | 32   | 43   | 94                | 75.80      |
| Passenger Ship                    | 47   | 49      | 44       | 140   | 25   | 27   | 29   | 81                | 57.86      |
| Refrigerated Cargo Carrier        | 23   | 28      | 32       | 83    | 10   | 14   | 13   | 37                | 44.58      |
| Ro-Ro Cargo Ship                  | 50   | 103     | 98       | 251   | 26   | 35   | 27   | 88                | 35. 06     |
| Ro-Ro Passenger Ship              | 4    | 3       | 10       | 17    | 4  | 3    | 5    | 12                | 70.59      |
| Special Purpose Ship              | 11   | 6       | 8        | 25    | 8  | 4    | 6    | 18                | 72.00      |
| Tugboat                           | 44   | 63      | 91       | 198   | 29   | 40   | 66   | 135               | 68.18      |
| Vehicle Carrier                   | 183  | 186     | 205      | 574   | 68   | 77   | 100  | 245               | 42.68      |
| Woodchip Carrier                  | 54   | 54      | 57       | 165   | 35   | 29   | 41   | 105               | 63.64      |
| Total                             | 5051 | 5320    | 6059     | 16430 | 2800                                       | 2961 | 3469 | 9230              | 56.18      |

<sup>\*</sup> Earlier known to be Tanker not otherwise specified.

Table: 6

### **Comparison of Inspections and Detentions per Ship Type**

| Type of Ship                      |      | mber of | Inspecti | ons   | Number of Deficiencies |      |            |       | 3-year<br>average |  |
|-----------------------------------|------|---------|----------|-------|------------------------|------|------------|-------|-------------------|--|
| . <b>//</b>                       | Year |         |          |       |                        | Ye   | percentage |       |                   |  |
|                                   | 2012 | 2013    | 2014     | Total | 2012                   | 2013 | 2014       | Total |                   |  |
| Bulk Carrier                      | 2615 | 2766    | 3188     | 8569  | 190                    | 185  | 191        | 566   | 6.61              |  |
| Chemical Tanker                   | 306  | 315     | 334      | 955   | 32                     | 13   | 10         | 55    | 5.76              |  |
| Combination Carrier               | 0    | 0       | 3        | 3     | 0                      | 0    | 0          | 0     | 0                 |  |
| Container Ship                    | 524  | 566     | 731      | 1821  | 38                     | 38   | 38         | 114   | 6.26              |  |
| Factory ship                      | 0    | 0       | 0        | 0     | 0                      | 0    | 0          | 0     | 0                 |  |
| Gas Carrier                       | 74   | 75      | 80       | 229   | 2                      | 4    | 3          | 9     | 3.93              |  |
| General Cargo / Multipurpose Ship | 579  | 572     | 539      | 1690  | 94                     | 61   | 61         | 216   | 12.78             |  |
| Heavy Load Carrier                | 56   | 60      | 55       | 171   | 6                      | 5    | 4          | 15    | 8.77              |  |
| High Speed Passenger Craft        | 0    | 1       | 2        | 3     | 0                      | 0    | 0          | 0     | 0                 |  |
| Livestock Carrier                 | 29   | 44      | 73       | 146   | 3                      | 5    | 7          | 15    | 10.27             |  |
| MODU & FPSO                       | 4    | 0       | 3        | 7     | 0                      | 0    | 1          | 1     | 14.29             |  |
| NLS Tanker*                       | 17   | 15      | 26       | 58    | 1                      | 2    | 1          | 4     | 6.9               |  |
| Offshore Service Vessel           | 45   | 49      | 62       | 156   | 9                      | 10   | 7          | 26    | 16.67             |  |
| Oil Tanker                        | 360  | 323     | 362      | 1045  | 31                     | 19   | 13         | 63    | 6.03              |  |
| Other Types of Ship               | 26   | 42      | 56       | 124   | 5                      | 6    | 11         | 22    | 17.74             |  |
| Passenger Ship                    | 47   | 49      | 44       | 140   | 2                      | 1    | 3          | 6     | 4.29              |  |
| Refrigerated Cargo Carrier        | 23   | 28      | 32       | 83    | 2                      | 3    | 1          | 6     | 7.23              |  |
| Ro-Ro Cargo Ship                  | 50   | 103     | 98       | 251   | 6                      | 8    | 5          | 19    | 7.57              |  |
| Ro-Ro Passenger Ship              | 4    | 3       | 10       | 17    | 2                      | 2    | 0          | 4     | 23.53             |  |
| Special Purpose Ship              | 11   | 6       | 8        | 25    | 1                      | 1    | 0          | 2     | 8                 |  |
| Tugboat                           | 44   | 63      | 91       | 198   | 2                      | 3    | 12         | 17    | 8.59              |  |
| Vehicle Carrier                   | 183  | 186     | 205      | 574   | 4                      | 7    | 9          | 20    | 3.48              |  |
| Woodchip Carrier                  | 54   | 54      | 57       | 165   | 3                      | 3    | 2          | 8     | 4.85              |  |
| Total                             | 5051 | 5320    | 6059     | 16430 | 433                    | 376  | 379        | 1188  | 7.23              |  |

<sup>\*</sup> Earlier known to be Tanker not otherwise specified.

Table: 7

### **Comparison of Inspections and Detentions per Flag**

| Flag                |      | mber of | Inspecti | ons   | Number of Detention |      |            |       | 3-year<br>average |
|---------------------|------|---------|----------|-------|---------------------|------|------------|-------|-------------------|
| i iag               |      | Ye      | ar       |       |                     | Ye   | percentage |       |                   |
|                     | 2012 | 2013    | 2014     | Total | 2012                | 2013 | 2014       | Total | percentage        |
| Antigua and Barbuda | 114  | 131     | 126      | 371   | 20                  | 14   | 17         | 51    | 13.75             |
| Bahamas             | 161  | 199     | 198      | 558   | 7                   | 9    | 12         | 28    | 5.02              |
| Bangladesh          | 22   | 20      | 19       | 61    | 9                   | 6    | 6          | 21    | 34.43             |
| Barbados            | 9    | 6       | 9        | 24    | 1                   | 0    | 2          | 3     | 12.50             |
| Belgium             | 8    | 13      | 7        | 28    | 1                   | 0    | 0          | 1     | 3.57              |
| Belize              | 9    | 12      | 19       | 40    | 0                   | 2    | 4          | 6     | 15.00             |
| Bermuda (UK)        | 18   | 17      | 16       | 51    | 0                   | 0    | 0          | 0     | 0.00              |
| Bolivia             | 3    | 0       | 2        | 5     | 1                   | 0    | 0          | 1     | 20.00             |
| Brazil              | 0    | 1       | 0        | 1     | 0                   | 0    | 0          | 0     | 0.00              |
| Bulgaria            | 1    | 0       | 0        | 1     | 0                   | 0    | 0          | 0     | 0.00              |
| Cambodia            | 1    | 2       | 4        | 7     | 1                   | 0    | 1          | 2     | 28.57             |
| Cayman Islands (UK) | 26   | 37      | 31       | 94    | 1                   | 1    | 0          | 2     | 2.13              |
| China               | 149  | 145     | 157      | 451   | 7                   | 3    | 2          | 12    | 2.66              |
| Comoros             | 13   | 5       | 2        | 20    | 5                   | 1    | 0          | 6     | 30.00             |
| Cook Islands        | 4    | 6       | 9        | 19    | 0                   | 0    | 1          | 1     | 5.26              |
| Croatia             | 6    | 11      | 5        | 22    | 0                   | 0    | 0          | 0     | 0.00              |
| Curacao (NL)        | 5    | 2       | 3        | 10    | 0                   | 0    | 0          | 0     | 0.00              |
| Cyprus              | 116  | 108     | 131      | 355   | 10                  | 7    | 10         | 27    | 7.61              |
| Denmark             | 18   | 13      | 34       | 65    | 1                   | 1    | 1          | 3     | 4.62              |
| Dominica            | 10   | 5       | 4        | 19    | 2                   | 0    | 2          | 4     | 21.05             |
| Egypt               | 6    | 4       | 8        | 18    | 1                   | 1    | 1          | 3     | 16.67             |
| Estonia             | 0    | 0       | 2        | 2     | 0                   | 0    | 1          | 1     | 50.00             |
| Ethiopia            | 0    | 3       | 3        | 6     | 0                   | 0    | 0          | 0     | 0.00              |
| France              | 6    | 4       | 5        | 15    | 0                   | 0    | 0          | 0     | 0.00              |
| Germany             | 21   | 23      | 12       | 56    | 0                   | 4    | 0          | 4     | 7.14              |
| Gibraltar (UK)      | 19   | 31      | 25       | 75    | 2                   | 1    | 0          | 3     | 4.00              |
| Greece              | 77   | 95      | 101      | 273   | 6                   | 9    | 11         | 26    | 9.52              |
| Hong Kong, China    | 480  | 563     | 669      | 1712  | 21                  | 24   | 22         | 67    | 3.91              |
| Honduras            | 0    | 0       | 1        | 1     | 0                   | 0    | 1          | 1     | 100.00            |
| India               | 37   | 23      | 21       | 81    | 2                   | 1    | 1          | 4     | 4.94              |
| Indonesia           | 10   | 11      | 17       | 38    | 4                   | 4    | 10         | 18    | 47.37             |
| Iran                | 0    | 6       | 9        | 15    | 0                   | 2    | 2          | 4     | 26.67             |
| Ireland             | 1    | 0       | 0        | 1     | 0                   | 0    | 0          | 0     | 0.00              |
| Isle of Man (UK)    | 63   | 69      | 86       | 218   | 3                   | 3    | 2          | 8     | 3.67              |
| Israel              | 0    | 1       | 0        | 1     | 0                   | 0    | 0          | 0     | 0.00              |
| Italy               | 65   | 62      | 40       | 167   | 2                   | 5    | 1          | 8     | 4.79              |
| Jamaica             | 0    | 0       | 1        | 1     | 0                   | 0    | 1          | 1     | 100.00            |
| Japan               | 63   | 59      | 73       | 195   | 3                   | 5    | 2          | 10    | 5.13              |
| Jordan              | 2    | 0       | 4        | 6     | 1                   | 0    | 1          | 2     | 33.33             |

Table: 7 (Contd.)

### **Comparison of Inspections and Detentions per Flag**

| ri.                              |      | mber of | Inspecti | ons   | Number of Detention |                    |      |       | 3-year     |  |
|----------------------------------|------|---------|----------|-------|---------------------|--------------------|------|-------|------------|--|
| Flag                             |      | Υє      | ar       |       |                     | average percentage |      |       |            |  |
|                                  | 2012 | 2013    | 2014     | Total | 2012                | 2013               | 2014 | Total | percentage |  |
| Kiribati                         | 2    | 2       | 1        | 5     | 1                   | 0                  | 0    | 1     | 20.00      |  |
| Korea, Democratic People's       |      |         |          |       |                     |                    |      |       |            |  |
| Republic                         | 4    | 0       | 3        | 7     | 1                   | 0                  | 0    | 1     | 14.29      |  |
| Korea, Republic of               | 94   | 88      | 88       | 270   | 9                   | 2                  | 4    | 15    | 5.56       |  |
| Kuwait                           | 4    | 5       | 5        | 14    | 0                   | 1                  | 0    | 1     | 7.14       |  |
| Liberia                          | 505  | 526     | 652      | 1683  | 37                  | 37                 | 38   | 112   | 6.65       |  |
| Libya                            | 2    | 0       | 1        | 3     | 0                   | 0                  | 0    | 0     | 0.00       |  |
| Lithuania                        | 0    | 0       | 1        | 1     | 0                   | 0                  | 0    | 0     | 0.00       |  |
| Luxembourg                       | 3    | 8       | 12       | 23    | 1                   | 0                  | 1    | 2     | 8.70       |  |
| Madagascar                       | 0    | 1       | 0        | 1     | 0                   | 1                  | 0    | 1     | 100.00     |  |
| Malaysia                         | 17   | 11      | 19       | 47    | 1                   | 1                  | 2    | 4     | 8.51       |  |
| Maldives                         | 2    | 0       | 2        | 4     | 2                   | 0                  | 1    | 3     | 75.00      |  |
| Malta                            | 231  | 235     | 302      | 768   | 15                  | 18                 | 15   | 48    | 6.25       |  |
| Marshall Islands                 | 303  | 383     | 517      | 1203  | 20                  | 25                 | 21   | 66    | 5.49       |  |
| Mauritius                        | 4    | 1       | 4        | 9     | 0                   | 0                  | 0    | 0     | 0.00       |  |
| Moldova                          | 4    | 3       | 8        | 15    | 3                   | 3                  | 2    | 8     | 53.33      |  |
| Mongolia                         | 4    | 5       | 4        | 13    | 2                   | 2                  | 2    | 6     | 46.15      |  |
| Montenegro                       | 0    | 2       | 1        | 3     | 0                   | 0                  | 0    | 0     | 0.00       |  |
| Myanmar                          | 6    | 3       | 2        | 11    | 0                   | 0                  | 0    | 0     | 0.00       |  |
| ,<br>Namibia                     | 1    | 0       | 0        | 1     | 0                   | 0                  | 0    | 0     | 0.00       |  |
| Netherlands                      | 47   | 64      | 46       | 157   | 4                   | 5                  | 0    | 9     | 5.73       |  |
| New Zealand                      | 1    | 1       | 2        | 4     | 0                   | 0                  | 0    | 0     | 0.00       |  |
| Nigeria                          | 0    | 1       | 0        | 1     | 0                   | 1                  | 0    | 1     | 100.00     |  |
| Norway                           | 49   | 72      | 76       | 197   | 0                   | 1                  | 2    | 3     | 1.52       |  |
| Oman Oman                        | 1    | 0       | 0        | 1     | 1                   | 0                  | 0    | 1     | 100.00     |  |
| Pakistan                         | 3    | 1       | 1        | 5     | 1                   | 0                  | 0    | 1     | 20.00      |  |
| Palau                            | 0    | 0       | 3        | 3     | 0                   | 0                  | 2    | 2     | 66.67      |  |
| Panama                           | 1356 | 1355    | 1492     | 4203  | 119                 | 96                 | 109  | 324   | 7.71       |  |
| Papua New Guinea                 | 14   | 14      | 8        | 36    | 5                   | 2                  | 2    | 9     | 25.00      |  |
| Philippines                      | 43   | 45      | 50       | 138   | 5                   | 3                  | 3    | 11    | 7.97       |  |
| Portugal                         | 1    | 3       | 9        | 13    | 1                   | 1                  | 1    | 3     | 23.08      |  |
| Qatar                            | 1    | 2       | 3        | 6     | 0                   | 1                  | 1    | 2     | 33.33      |  |
| Russian Federation               | 5    | 2       | 0        | 7     | 0                   | 0                  | 0    | 0     | 0.00       |  |
| Saint Kitts and Nevis            | 16   | 12      | 7        | 35    | 6                   | 9                  | 4    | 19    | 54.29      |  |
| Saint Vincent and the Grenadines | 59   | 62      | 46       | 167   | 14                  | 10                 | 2    | 26    | 15.57      |  |
| Samoa                            | 2    | 1       | 2        | 5     | 0                   | 0                  | 0    | 0     | 0.00       |  |
| Saudi Arabia                     | 5    | 3       | 14       | 22    | 1                   | 0                  | 0    | 1     | 4.55       |  |
| Seychelles                       | 1    | 1       | 0        | 2     | 0                   | 0                  | 0    | 0     | 0.00       |  |
| Ships registration withdrawn     | 0    | 1       | 0        | 1     | 0                   | 0                  | 0    | 0     | 0.00       |  |
| Sierra Leone                     | 16   | 8       | 9        | 33    | 4                   | 3                  | 4    | 11    | 33.33      |  |
| Singapore                        | 393  | 447     | 562      | 1402  | 21                  | 17                 | 23   | 61    | 4.35       |  |
| Solomon Islands                  | 0    | 1       | 0        | 1     | 0                   | 0                  | 0    | 0     | 0.00       |  |

Table: 7 (Contd.)

### **Comparison of Inspections and Detentions per Flag**

| Flag -                     |      | mber of | Inspecti | ons   | Number of Detention |      |            |       | 3-year<br>average |
|----------------------------|------|---------|----------|-------|---------------------|------|------------|-------|-------------------|
|                            |      | Year    |          |       |                     | Ye   | percentage |       |                   |
|                            | 2012 | 2013    | 2014     | Total | 2012                | 2013 | 2014       | Total | Percentage        |
| Sri Lanka                  | 6    | 1       | 1        | 8     | 2                   | 0    | 1          | 3     | 37.50             |
| Sweden                     | 13   | 9       | 9        | 31    | 1                   | 1    | 1          | 3     | 9.68              |
| Switzerland                | 7    | 6       | 13       | 26    | 1                   | 1    | 1          | 3     | 11.54             |
| Syrian Arab Republic       | 1    | 0       | 0        | 1     | 0                   | 0    | 0          | 0     | 0.00              |
| Taiwan, China              | 21   | 14      | 14       | 49    | 2                   | 1    | 0          | 3     | 6.12              |
| Tanzania                   | 38   | 26      | 19       | 83    | 10                  | 9    | 7          | 26    | 31.33             |
| Thailand                   | 18   | 20      | 19       | 57    | 2                   | 3    | 0          | 5     | 8.77              |
| Togo                       | 7    | 7       | 17       | 31    | 1                   | 3    | 1          | 5     | 16.13             |
| Tonga                      | 1    | 1       | 2        | 4     | 0                   | 1    | 0          | 1     | 25.00             |
| Turkey                     | 48   | 28      | 26       | 102   | 5                   | 2    | 1          | 8     | 7.84              |
| Tuvalu                     | 25   | 17      | 17       | 59    | 6                   | 3    | 3          | 12    | 20.34             |
| Ukraine                    | 1    | 0       | 0        | 1     | 1                   | 0    | 0          | 1     | 100.00            |
| United Arab Emirates (UAE) | 15   | 4       | 4        | 23    | 6                   | 2    | 1          | 9     | 39.13             |
| United Kingdom             | 52   | 61      | 43       | 156   | 2                   | 1    | 3          | 6     | 3.85              |
| United States of America   | 8    | 7       | 13       | 28    | 1                   | 0    | 0          | 1     | 3.57              |
| Vanuatu                    | 20   | 19      | 21       | 60    | 2                   | 1    | 2          | 5     | 8.33              |
| Viet Nam                   | 28   | 44      | 36       | 108   | 6                   | 6    | 5          | 17    | 15.74             |
| Total                      | 5051 | 5320    | 6059     | 16430 | 433                 | 376  | 379        | 1188  |                   |

Table: 8

#### **Comparison of Deficiencies by Categories**

| Code | Nature of Deficiencies                           | Nur   | Number of Deficiencies<br>YEAR |       |  |  |  |  |
|------|--|-------|--------------------------------|-------|--|--|--|--|
|      |  | 2012  | 2013                           | 2014  |  |  |  |  |
| 011  | Certificate & Documentation - Ship Certificates  | 365   | 324                            | 415   |  |  |  |  |
| 012  | Certificate & Documentation - Crew Certificates  | 275   | 230                            | 324   |  |  |  |  |
| 013  | Certificate & Documentation - Documents          | 647   | 676                            | 831   |  |  |  |  |
| 021  | Structural Conditions                            | 690   | 513                            | 453   |  |  |  |  |
| 031  | Water/Weathertight conditions                    | 854   | 697                            | 888   |  |  |  |  |
| 041  | Emergency Systems                                | 654   | 699                            | 878   |  |  |  |  |
| 051  | Radio Communications                             | 716   | 620                            | 665   |  |  |  |  |
| 061  | Cargo operations including equipment             | 217   | 146                            | 201   |  |  |  |  |
| 071  | Fire safety                                      | 2254  | 2049                           | 2474  |  |  |  |  |
| 081  | Alarms   | 146   | 154                            | 139   |  |  |  |  |
| 091  | Living Conditions                                | 259   | 264                            | 167   |  |  |  |  |
| 092  | Working Conditions                               | 1191  | 1138                           | 916   |  |  |  |  |
| 101  | Safety of Navigation                             | 2360  | 2174                           | 2626  |  |  |  |  |
| 111  | Life saving appliances                           | 1560  | 1452                           | 1710  |  |  |  |  |
| 121  | Dangerous goods                                  | 25    | 16                             | 20    |  |  |  |  |
| 131  | Propulsion and auxiliary machinery               | 930   | 699                            | 801   |  |  |  |  |
| 141  | Pollution prevention - Marpol Annex I            | 314   | 291                            | 283   |  |  |  |  |
| 142  | Pollution prevention - Marpol Annex II           | 6     | 2                              | 0     |  |  |  |  |
| 143  | Pollution prevention - Marpol Annex III          | 2     | 3                              | 10    |  |  |  |  |
| 144  | Pollution prevention - Marpol Annex IV           | 198   | 205                            | 293   |  |  |  |  |
| 145  | Pollution prevention - Marpol Annex V            | 140   | 247                            | 204   |  |  |  |  |
| 146  | Pollution prevention - Marpol Annex VI           | 66    | 58                             | 110   |  |  |  |  |
| 151  | ISM  | 775   | 707                            | 766   |  |  |  |  |
| 161  | ISPS   | 43    | 30                             | 82    |  |  |  |  |
| 171  | Other  | 263   | 184                            | 285   |  |  |  |  |
| 181  | Minimum requirements for seafarers               | 0     | 13                             | 31    |  |  |  |  |
| 182  | Labour Conditions - Conditions of employment     | 0     | 30                             | 188   |  |  |  |  |
| 183  | Accommodation recreational facilities F and C    | 0     | 127                            | 563   |  |  |  |  |
| 184  | Health protection, medical care, social security | 0     | 29                             | 533   |  |  |  |  |
|      | Total  | 14950 | 13777                          | 16856 |  |  |  |  |

Table: 9

### **Comparison of Inspections and Deficiencies per Recognised Organisation**

| Recognised Organisation                   |      | mber of | Inspecti | ons   | Number of Inspection with<br>Deficiencies |      |      | 3-year<br>average |            |  |
|---|------|---------|----------|-------|---|------|------|-------------------|------------|--|
|   |      | Year    |          |       |   | Year |      |                   |            |  |
|   | 2012 | 2013    | 2014     | Total | 2012                                      | 2013 | 2014 | Total             | percentage |  |
| American Bureau of Shipping               | 498  | 511     | 602      | 1611  | 239                                       | 247  | 317  | 803               | 49.84      |  |
| American Register of Shipping             | 0    | 0       | 3        | 3     | 0   | 0    | 1    | 1                 | 33.33      |  |
| Asia Classification Society               | 0    | 0       | 2        | 2     | 0   | 0    | 2    | 2                 | 100.00     |  |
| Belize Maritime Bureau Inc                | 0    | 1       | 0        | 1     | 0   | 1    | 0    | 1                 | 100.00     |  |
| Biro Klasifikasi Indonesia                | 2    | 2       | 2        | 6     | 2   | 2    | 2    | 6                 | 100.00     |  |
| Bureau Securitas                          | 0    | 1       | 0        | 1     | 0   | 0    | 0    | 0                 | 0.00       |  |
| Bureau Veritas                            | 535  | 560     | 658      | 1753  | 330                                       | 346  | 418  | 1094              | 62.41      |  |
| China Classification Society              | 306  | 343     | 367      | 1016  | 157                                       | 178  | 202  | 537               | 52.85      |  |
| CR Classification Society                 | 13   | 6       | 6        | 25    | 8   | 2    | 4    | 14                | 56.00      |  |
| Columbus American Register                | 0    | 0       | 2        | 2     | 0   | 0    | 1    | 1                 | 50.00      |  |
| Croatian Register of Shipping             | 3    | 7       | 3        | 13    | 3   | 2    | 1    | 6                 | 46.15      |  |
| Det Norske Veritas                        | 368  | 421     | 285      | 1074  | 186                                       | 196  | 122  | 504               | 46.97      |  |
| DNV GL AS                                 | 0    | 0       | 467      | 467   | 0   | 0    | 288  | 288               | 61.67      |  |
| Dromon Bureau of Shipping                 | 4    | 3       | 10       | 17    | 3   | 3    | 7    | 13                | 76.47      |  |
| Germanischer Lloyd                        | 497  | 547     | 378      | 1422  | 285                                       | 309  | 163  | 757               | 53.23      |  |
| Global Marine Bureau Inc.                 | 1    | 0       | 0        | 1     | 1   | 0    | 0    | 1                 | 100.00     |  |
| Indian Register of Shipping               | 29   | 25      | 20       | 74    | 13  | 17   | 12   | 42                | 56.76      |  |
| Inspeccion y Classificacion Maritima      | 1    | 1       | 0        | 2     | 1   | 1    | 0    | 2                 | 100.00     |  |
| Intermaritime Certification Services S.A. | 0    | 1       | 1        | 2     | 0   | 1    | 1    | 2                 | 100.00     |  |
| International Naval Surveys Bureau        | 7    | 9       | 9        | 25    | 5   | 9    | 6    | 20                | 80.00      |  |
| International Register of Shipping        | 18   | 16      | 12       | 46    | 17  | 15   | 12   | 44                | 95.65      |  |
| International Ship Classification         | 3    | 2       | 0        | 5     | 2   | 2    | 0    | 4                 | 80.00      |  |
| Iranian Classification Society            | 0    | 5       | 5        | 10    | 0   | 3    | 3    | 6                 | 60.00      |  |
| Isthmus Bureau of Shipping ,S.A           | 5    | 2       | 3        | 10    | 5   | 1    | 3    | 9                 | 90.00      |  |
| Korea Classification Society              | 4    | 0       | 3        | 7     | 4   | 0    | 3    | 7                 | 100.00     |  |
| Korean Register of Shipping               | 283  | 283     | 337      | 903   | 156                                       | 151  | 199  | 506               | 56.04      |  |
| Lloyd s Register                          | 659  | 679     | 770      | 2108  | 329                                       | 351  | 436  | 1116              | 52.94      |  |
| Macosnar Corporation Society              | 0    | 0       | 1        | 1     | 0   | 0    | 1    | 1                 | 100.00     |  |
| Maritime Bureau of Shipping               | 4    | 2       | 7        | 13    | 3   | 2    | 6    | 11                | 84.62      |  |
| Maritime Lloyd Ltd., Georgia              | 7    | 0       | 1        | 8     | 7   | 0    | 1    | 8                 | 100.00     |  |
| National Shipping Adjusters Inc           | 0    | 0       | 1        | 1     | 0   | 0    | 1    | 1                 | 100.00     |  |
| Nippon Kaiji Kyokai                       | 1547 | 1642    | 1858     | 5047  | 862                                       | 942  | 1097 | 2901              | 57.48      |  |
| NV Unitas                                 | 4    | 3       | 0        | 7     | 0   | 1    | 0    | 1                 | 14.29      |  |

Table: 9 (Contd.)

### **Comparison of Inspections and Deficiencies per Recognised Organisation**

| Recognised Organisation                      |      | mber of | Inspecti | ons   | Number of Inspection with<br>Deficiencies |      |            |       | 3-year<br>average |  |
|--|------|---------|----------|-------|---|------|------------|-------|-------------------|--|
| necognisea Organisation                      | Year |         |          |       |   | Ye   | percentage |       |                   |  |
|  | 2012 | 2013    | 2014     | Total | 2012                                      | 2013 | 2014       | Total | percentage        |  |
| Overseas Marine Certification Service , Inc. | 1    | 0       | 1        | 2     | 0   | 0    | 1          | 1     | 50.00             |  |
| Panama Marine Survey and Certification       | 2    | 0       | 0        | 2     | 2   | 0    | 0          | 2     | 100.00            |  |
| Services Inc.                                |      |         |          |       |   |      |            |       |                   |  |
| Panama Maritime Documentation Services       | 1    | 0       | 3        | 4     | 1   | 0    | 3          | 4     | 100.00            |  |
| Panama Register Corporation                  | 3    | 1       | 1        | 5     | 2   | 1    | 0          | 3     | 60.00             |  |
| Panama Shipping Registrar Inc                | 0    | 1       | 0        | 1     | 0   | 1    | 0          | 1     | 100.00            |  |
| Phoenix Register of Shipping S. A.           | 3    | 0       | 1        | 4     | 2   | 0    | 1          | 3     | 75.00             |  |
| Polski Rejestr Statkow                       | 0    | 3       | 7        | 10    | 0   | 2    | 6          | 8     | 80.00             |  |
| Registro Italiano Navale                     | 147  | 154     | 155      | 456   | 94  | 99   | 88         | 281   | 61.62             |  |
| RINAVE Portuguesa                            | 1    | 0       | 0        | 1     | 1   | 0    | 0          | 1     | 100.00            |  |
| Russian Maritime Register of Shipping        | 35   | 24      | 15       | 74    | 28  | 21   | 5          | 54    | 72.97             |  |
| Ship Classification Society of Malaysia      | 0    | 0       | 1        | 1     | 0   | 0    | 1          | 1     | 100.00            |  |
| Sing Class International Pte Ltd.            | 1    | 0       | 1        | 2     | 1   | 0    | 1          | 2     | 100.00            |  |
| Sing-Lloyd                                   | 1    | 0       | 0        | 1     | 1   | 0    | 0          | 1     | 100.00            |  |
| Turkish Lloyd                                | 4    | 1       | 1        | 6     | 3   | 0    | 0          | 3     | 50.00             |  |
| Ukraine Shipping Register                    | 1    | 0       | 0        | 1     | 1   | 0    | 0          | 1     | 100.00            |  |
| Universal Shipping Bureau Inc.               | 1    | 0       | 0        | 1     | 1   | 0    | 0          | 1     | 100.00            |  |
| Venezuelan Register of Shipping              | 0    | 0       | 2        | 2     | 0   | 0    | 2          | 2     | 100.00            |  |
| Viet Nam Register                            | 19   | 39      | 34       | 92    | 17  | 36   | 34         | 87    | 94.57             |  |
| No Class                                     | 4    | 6       | 3        | 13    | 3   | 2    | 2          | 7     | 53.85             |  |
| Other  | 29   | 19      | 21       | 69    | 25  | 17   | 16         | 58    | 84.06             |  |
| Total  | 5051 | 5320    | 6059     | 16430 | 2800                                      | 2961 | 3469       | 9230  |                   |  |

Table: 10

### **Comparison of Inspections and Detentions per Recognised Organisation**

| Recognised Organisation                   |      | Number of Inspections |      |       | Number of Detention |      |      | 3-year<br>average<br>percentage |            |
|---|------|-----------------------|------|-------|---------------------|------|------|---------------------------------|------------|
| necogniseu Organisation                   | Year |                       |      | Year  |                     |      |      |                                 |            |
|   | 2012 | 2013                  | 2014 | Total | 2012                | 2013 | 2014 | Total                           | percentage |
| American Bureau of Shipping               | 498  | 511                   | 602  | 1611  | 26                  | 33   | 27   | 86                              | 5.34       |
| American Register of Shipping             | 0    | 0                     | 3    | 3     | 0                   | 0    | 0    | 0                               | 0.00       |
| Asia Classification Society               | 0    | 0                     | 2    | 2     | 0                   | 0    | 2    | 2                               | 100.00     |
| Belize Maritime Bureau Inc                | 0    | 1                     | 0    | 1     | 0                   | 0    | 0    | 0                               | 0.00       |
| Biro Klasifikasi Indonesia                | 2    | 2                     | 2    | 6     | 1                   | 1    | 1    | 3                               | 50.00      |
| Bureau Securitas                          | 0    | 1                     | 0    | 1     | 0                   | 0    | 0    | 0                               | 0.00       |
| Bureau Veritas                            | 535  | 560                   | 658  | 1753  | 59                  | 47   | 49   | 155                             | 8.84       |
| China Classification Society              | 306  | 343                   | 367  | 1016  | 16                  | 10   | 12   | 38                              | 3.74       |
| CR Classification Society                 | 13   | 6                     | 6    | 25    | 2                   | 0    | 0    | 2                               | 8.00       |
| Columbus American Register                | 0    | 0                     | 2    | 2     | 0                   | 0    | 0    | 0                               | 0.00       |
| Croatian Register of Shipping             | 3    | 7                     | 3    | 13    | 0                   | 0    | 0    | 0                               | 0.00       |
| Det Norske Veritas                        | 368  | 421                   | 285  | 1074  | 18                  | 14   | 11   | 43                              | 4.00       |
| DNV GL AS                                 | 0    | 0                     | 467  | 467   | 0                   | 0    | 48   | 48                              | 10.28      |
| Dromon Bureau of Shipping                 | 4    | 3                     | 10   | 17    | 1                   | 3    | 1    | 5                               | 29.41      |
| Germanischer Lloyd                        | 497  | 547                   | 378  | 1422  | 50                  | 49   | 19   | 118                             | 8.30       |
| Global Marine Bureau Inc.                 | 1    | 0                     | 0    | 1     | 1                   | 0    | 0    | 1                               | 100.00     |
| Indian Register of Shipping               | 29   | 25                    | 20   | 74    | 5                   | 3    | 3    | 11                              | 14.86      |
| Inspeccion y Classificacion Maritima      | 1    | 1                     | 0    | 2     | 0                   | 1    | 0    | 1                               | 50.00      |
| Intermaritime Certification Services S.A. | 0    | 1                     | 1    | 2     | 0                   | 0    | 1    | 1                               | 50.00      |
| International Register of Shipping        | 18   | 16                    | 12   | 46    | 13                  | 9    | 7    | 29                              | 63.04      |
| International Naval Surveys Bureau        | 7    | 9                     | 9    | 25    | 3                   | 4    | 2    | 9                               | 36.00      |
| International Ship Classification         | 3    | 2                     | 0    | 5     | 2                   | 1    | 0    | 3                               | 60.00      |
| Iranian Classification Society            | 0    | 5                     | 5    | 10    | 0                   | 2    | 0    | 2                               | 20.00      |
| Isthmus Bureau of Shipping ,S.A           | 5    | 2                     | 3    | 10    | 2                   | 1    | 1    | 4                               | 40.00      |
| Korea Classification Society              | 4    | 0                     | 3    | 7     | 1                   | 0    | 0    | 1                               | 14.29      |
| Korean Register of Shipping               | 283  | 283                   | 337  | 903   | 17                  | 11   | 15   | 43                              | 4.76       |
| Lloyd s Register                          | 659  | 679                   | 770  | 2108  | 42                  | 42   | 40   | 124                             | 5.88       |
| Macosnar Corporation                      | 0    | 0                     | 1    | 1     | 0                   | 0    | 1    | 1                               | 100.00     |
| Maritime Bureau of Shipping               | 4    | 2                     | 7    | 13    | 3                   | 2    | 2    | 7                               | 53.85      |
| Maritime Lloyd Ltd., Georgia              | 7    | 0                     | 1    | 8     | 2                   | 0    | 0    | 2                               | 25.00      |
| National Shipping Adjusters Inc           | 0    | 0                     | 1    | 1     | 0                   | 0    | 1    | 1                               | 100.00     |
| Nippon Kaiji Kyokai                       | 1547 | 1642                  | 1858 | 5047  | 121                 | 106  | 108  | 335                             | 6.64       |
| NV Unitas                                 | 4    | 3                     | 0    | 7     | 0                   | 1    | 0    | 1                               | 0.00       |

### INDIAN OCEAN MEMORANDUM OF UNDERSTANDING ON PORT STATE CONTROL

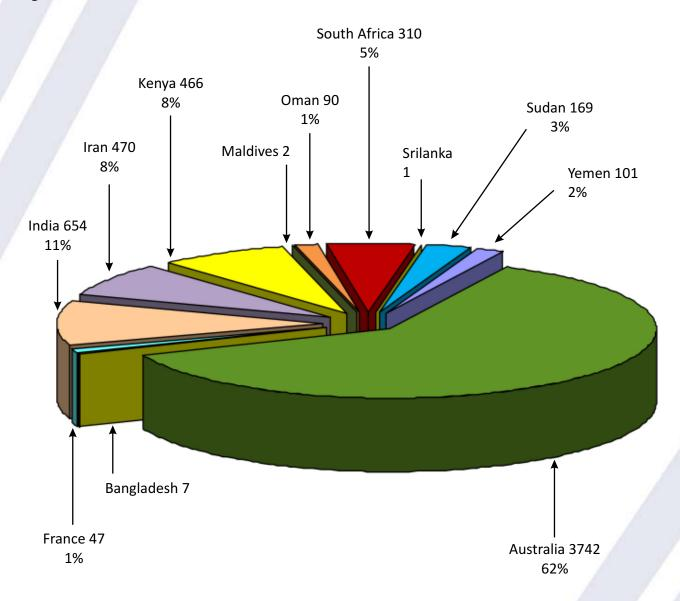
Table: 10 (Contd.)

### **Comparison of Inspections and Deficiencies per Recognised Organisation**

| Recognised Organisation                    |      | Number of Inspections |      |       | Number of Detention |      |      | 3-year<br>average<br>percentage |           |
|--|------|-----------------------|------|-------|---------------------|------|------|---------------------------------|-----------|
|  | Year |                       |      | Year  |                     |      |      |                                 |           |
|  | 2012 | 2013                  | 2014 | Total | 2012                | 2013 | 2014 | Total                           | Personage |
| Overseas Marine Certification Service,Inc. | 1    | 0                     | 1    | 2     | 0                   | 0    | 1    | 1                               | 50.00     |
| Panama Marine Survey and Certification     | 2    | 0                     | 0    | 2     | 1                   | 0    | 0    | 1                               | 50.00     |
| Services Inc.                              |      |                       |      |       |                     |      |      |                                 |           |
| Panama Maritime Documentation Services     | 1    | 0                     | 3    | 4     | 1                   | 0    | 3    | 4                               | 100.00    |
| Panama Register Corporation                | 3    | 1                     | 1    | 5     | 1                   | 1    | 0    | 2                               | 40.00     |
| Panama Shipping Registrar Inc              | 0    | 1                     | 0    | 1     | 0                   | 0    | 0    | 0                               | 0.00      |
| Phoenix Register of Shipping S. A.         | 3    | 0                     | 1    | 4     | 2                   | 0    | 1    | 3                               | 75.00     |
| Polski Rejestr Statkow                     | 0    | 3                     | 7    | 10    | 0                   | 0    | 0    | 0                               | 0.00      |
| Registro Italiano Navale                   | 147  | 154                   | 155  | 456   | 13                  | 16   | 10   | 39                              | 8.55      |
| RINAVE Portuguesa                          | 1    | 0                     | 0    | 1     | 1                   | 0    | 0    | 1                               | 100.00    |
| Russian Maritime Register of Shipping      | 35   | 24                    | 15   | 74    | 4                   | 4    | 1    | 9                               | 12.16     |
| Ship Classification Society of Malaysia    | 0    | 0                     | 1    | 1     | 0                   | 0    | 0    | 0                               | 0.00      |
| Sing Class International Pte Ltd.          | 1    | 0                     | 1    | 2     | 1                   | 0    | 1    | 2                               | 100.00    |
| Sing-Lloyd                                 | 1    | 0                     | 0    | 1     | 1                   | 0    | 0    | 1                               | 100.00    |
| Turkish Lloyd                              | 4    | 1                     | 1    | 6     | 0                   | 0    | 0    | 0                               | 0.00      |
| Ukraine Shipping Register                  | 1    | 0                     | 0    | 1     | 1                   | 0    | 0    | 1                               | 100.00    |
| Universal Shipping Bureau Inc.             | 1    | 0                     | 0    | 1     | 1                   | 0    | 0    | 1                               | 100.00    |
| Venezuelan Register of Shipping            | 0    | 0                     | 2    | 2     | 0                   | 0    | 0    | 0                               | 0.00      |
| Viet Nam Register                          | 19   | 39                    | 34   | 92    | 5                   | 7    | 5    | 17                              | 18.48     |
| No Class                                   | 4    | 6                     | 3    | 13    | 2                   | 0    | 1    | 3                               | 23.08     |
| Other                                      | 29   | 19                    | 21   | 69    | 14                  | 8    | 5    | 27                              | 39.13     |
| Total                                      | 5051 | 5320                  | 6059 | 16430 | 433                 | 376  | 379  | 1188                            |           |

## Inspection Efforts

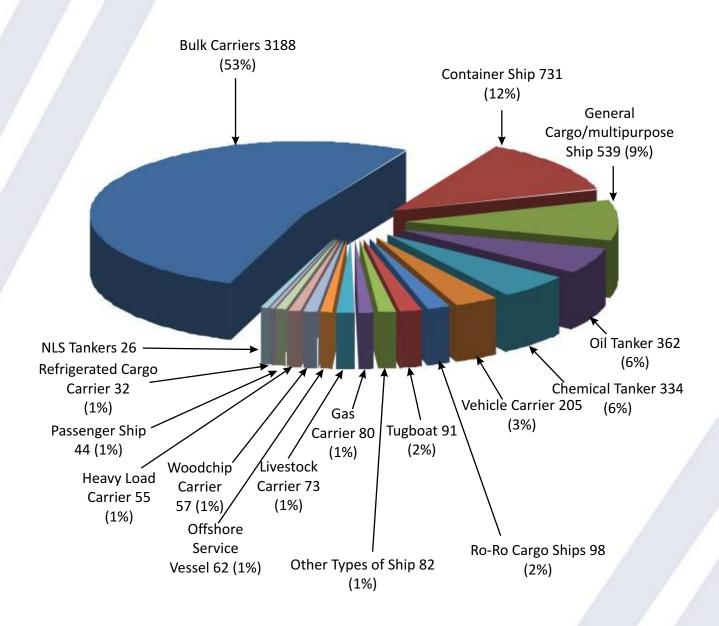
Fig. 1.



**TOTAL INSPECTIONS: 6059** 

## Type of Ship Inspected

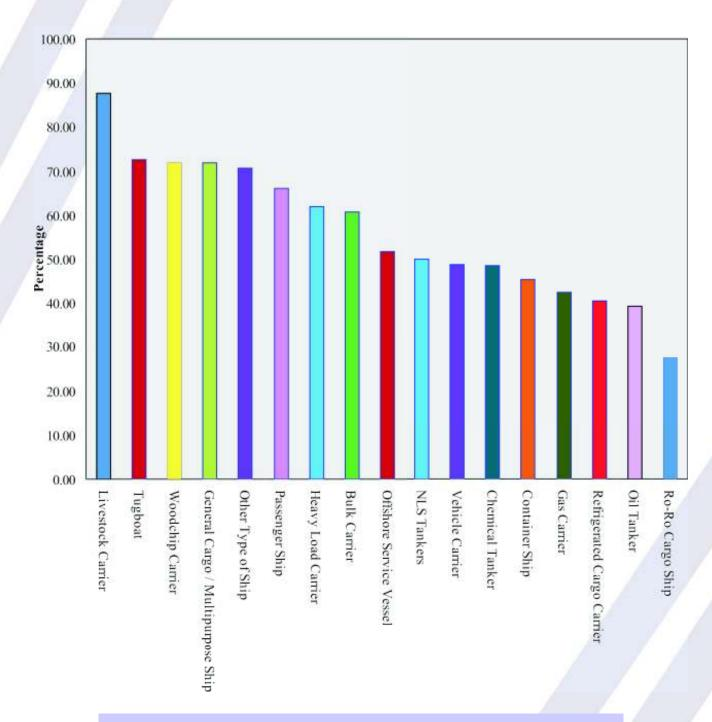
Fig. 2.



THIS GRAPH DEPICTS 20 INSPECTIONS AND ABOVE/SHIP TYPE

# Percentage of Ship Type with Deficiences

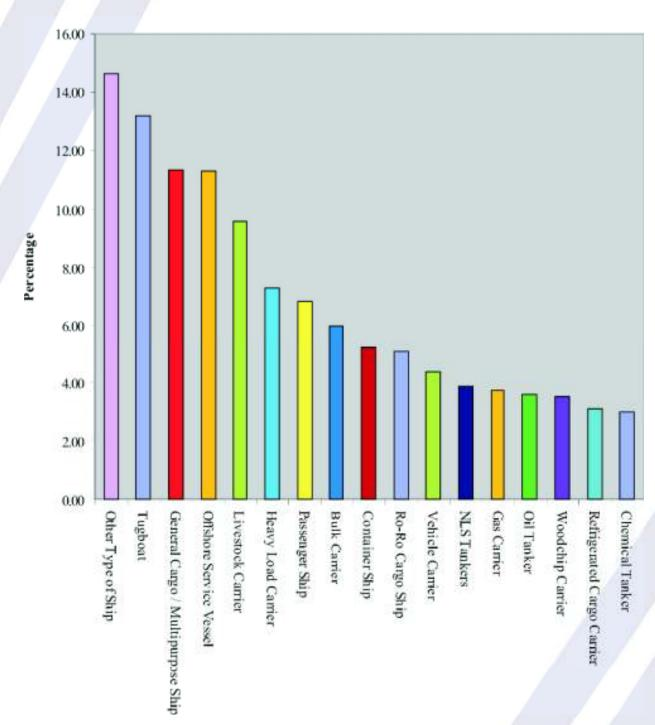
Fig. 3



THIS GRAPH DEPICTS 20 INSPECTIONS AND ABOVE/ SHIP TYPE

## Percentage of Detention per Ship Type

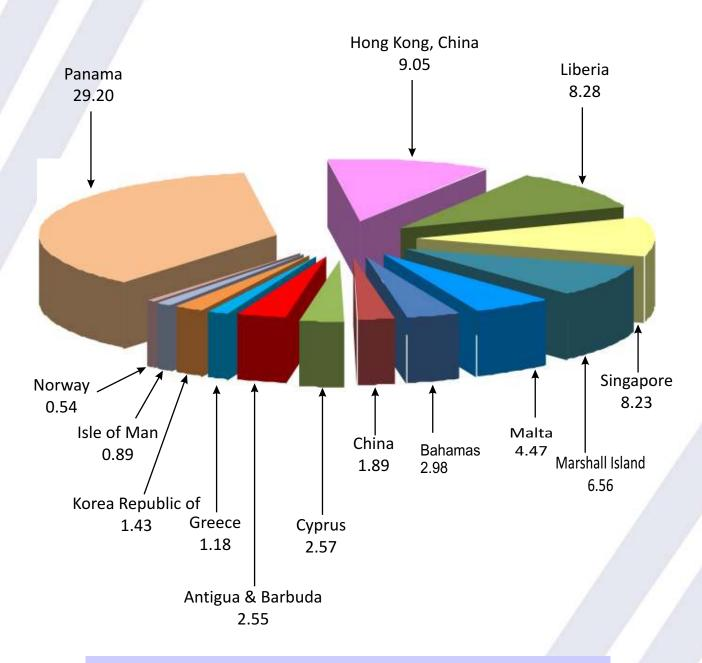




THIS GRAPH DEPICTS 20 INSPECTIONS AND ABOVE/ SHIP TYPE

## Percentage of DeficiencyPer Flag

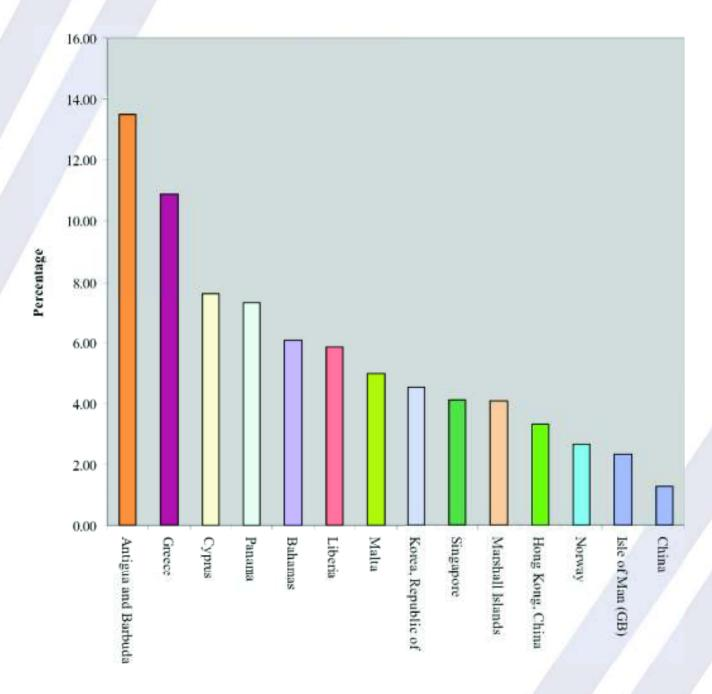
Fig. 5



THIS GRAPH DEPICTS 75 INSPECTIONS AND ABOVE / FLAG

## Percentage of Detentions per Flag

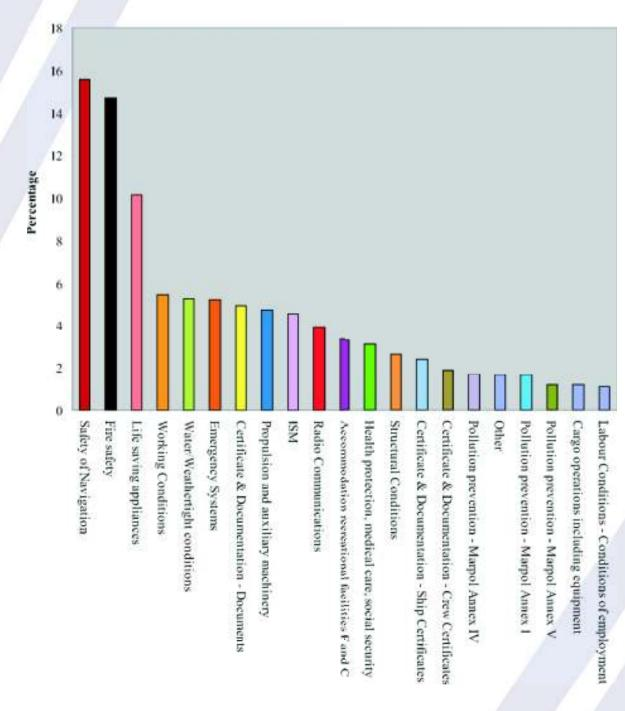
Fig. 6



THIS GRAPH DEPICTS 75 INSPECTIONS AND ABOVE/FLAG

## **Deficiency Percentage by Categories**

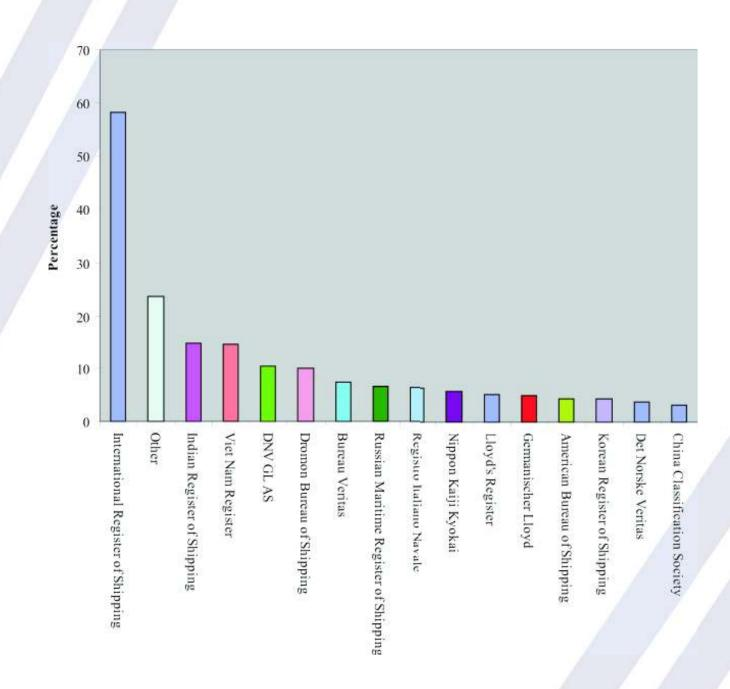




THIS GRAPH DEPICTS DEFICIENCIES PERCENTAGE 1.5 AND ABOVE

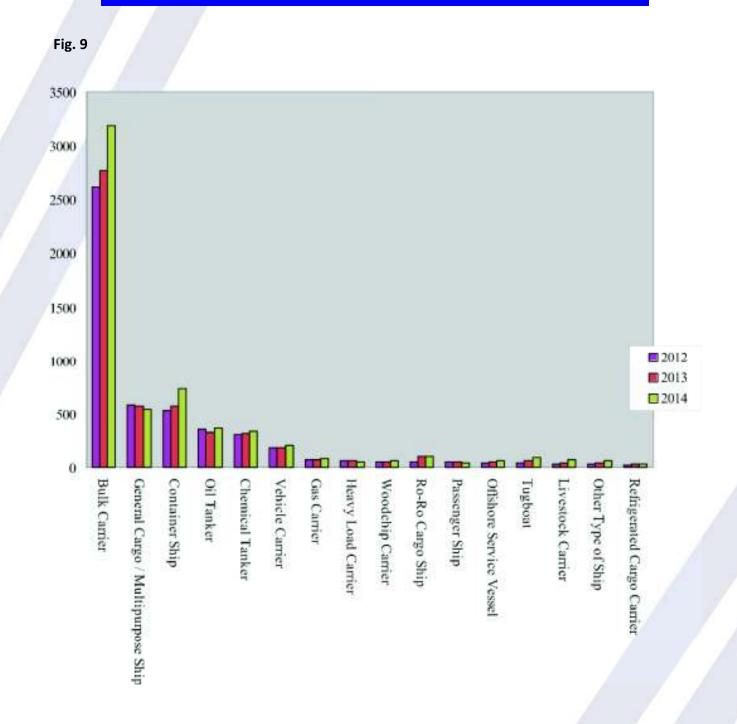
## Detention Percentage by Recognised Organisation

Fig. 8



THIS GRAPH DEPICTS INSPECTIONS OF 10 SHIPS AND ABOVE/RECOGNISED ORGANISATION

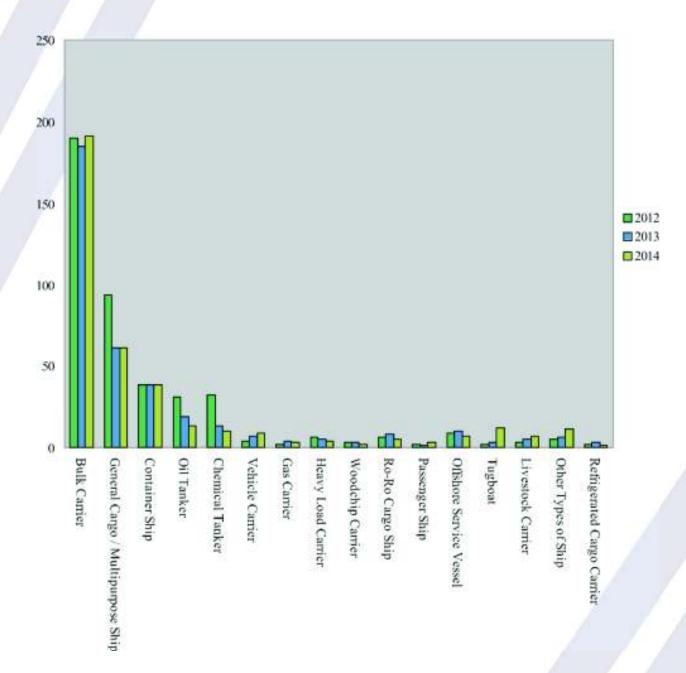
## Comparison of Inspections per Ship Type



THIS GRAPH DEPICTS 30 INSPECTIONS AND ABOVE EITHER FOR 2012, 2013 OR 2014 / SHIP TYPE

## Comparison of Detentions per Ship Type

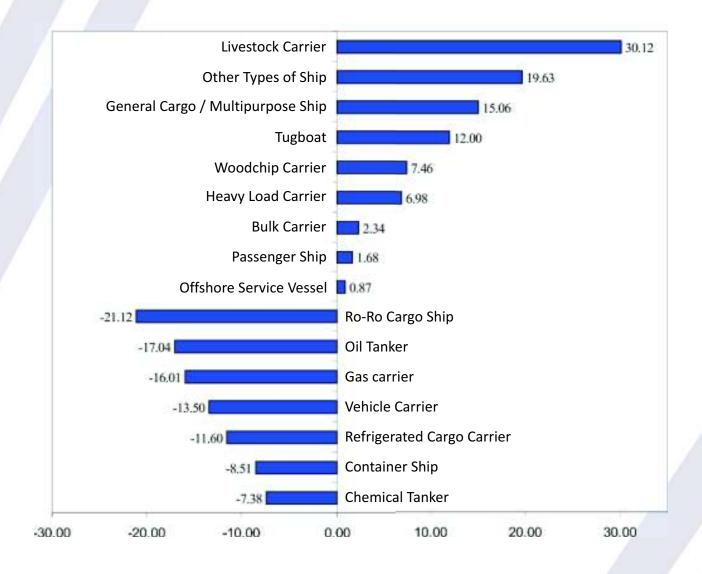




THIS GRAPH DEPICTS 30 INSPECTIONS AND ABOVE EITHER FOR 2012, 2013 OR 2014 / SHIP TYPE

## Summary of 3-year Inspections with Deficiences per Ship Type

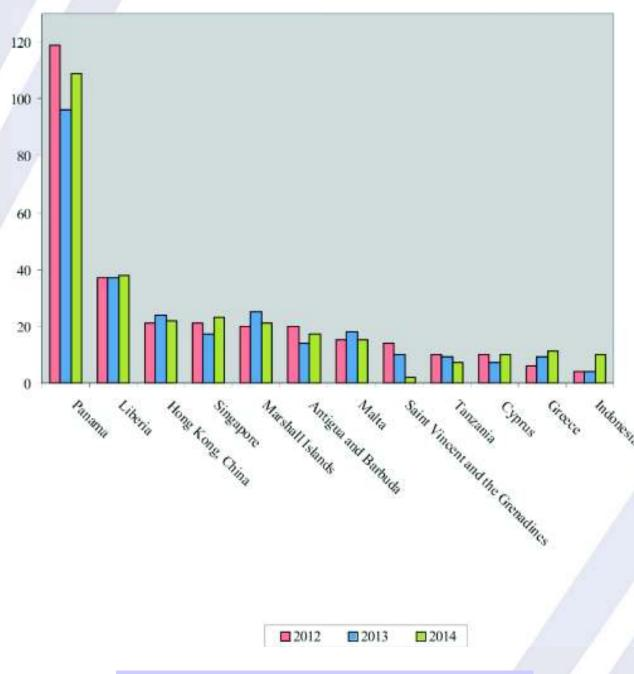
Fig. 11



% OVER (+) OR UNDER (-) AVERAGE

## Comparison of Detentions per Flag

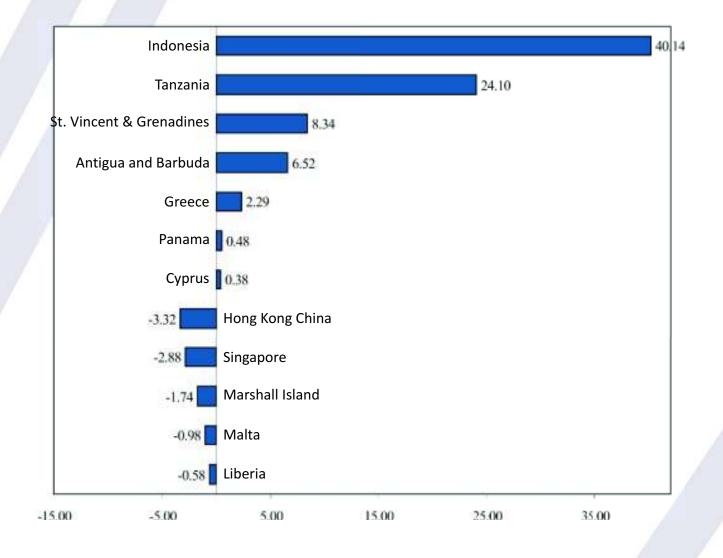
Fig. 12



THIS GRAPH DEPICTS DETENTIONS OF 10 AND ABOVE EITHER FOR 2012, 2013 OR 2014/ FLAG

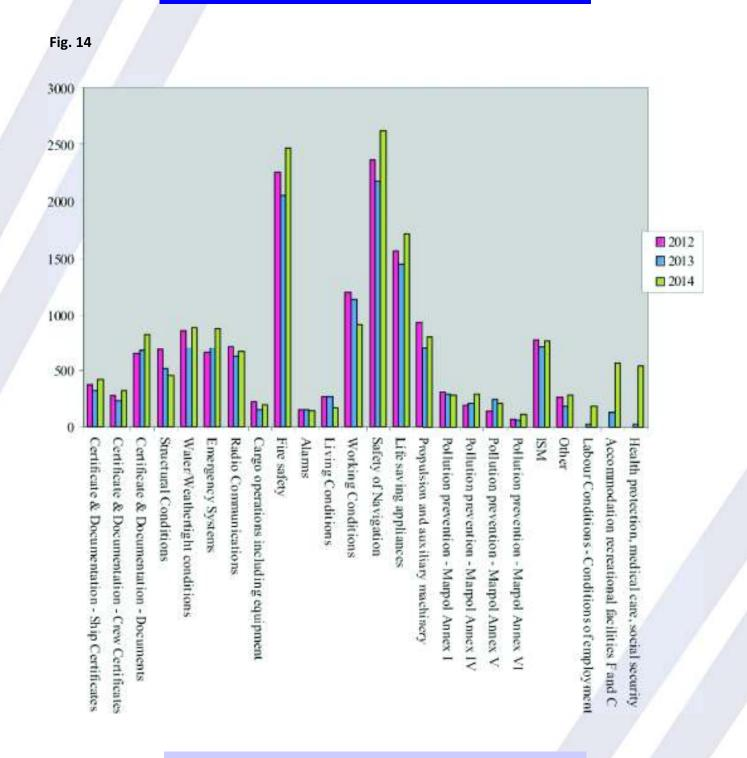
## Summary of 3 Year Detention Percentage Per Flag

Fig. 13



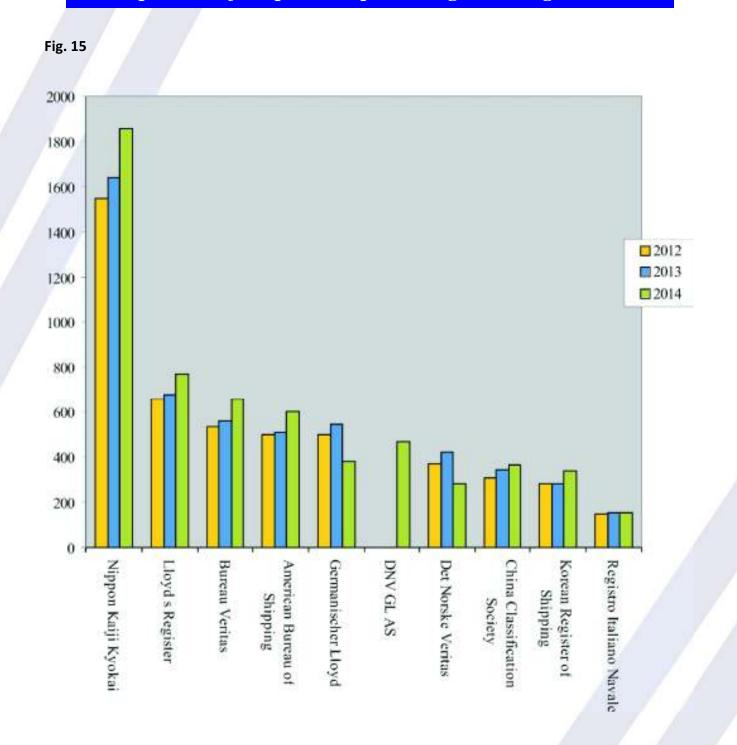
% OVER (+) OR UNDER (-) AVERAGE

## Comparison of Deficiences by Categories



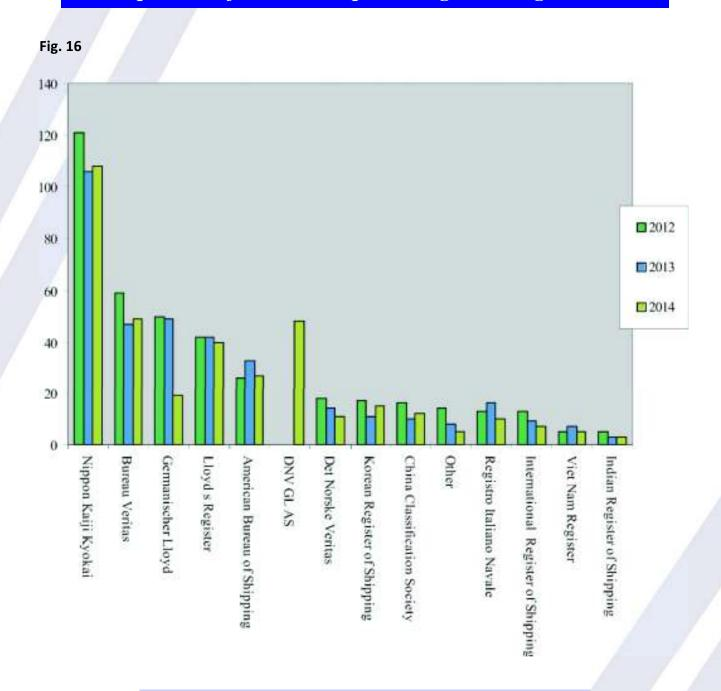
THIS GRAPH DEPICTS DEFICIENCIES OF 100 AND ABOVE EITHER FOR 2012, 2013 OR 2014

## Comparison of Inspections per Recognised Organisation



THIS GRAPH DEPICTS INSPECTIONS OF 40 SHIPS AND ABOVE EITHER FOR 2012, 2013 OR 2014

# Comparison of Detentions per Recognised Organisation



THIS GRAPH DEPICTS DETENTIONS OF 5 AND ABOVE EITHER FOR 2012, 2013 OR 2014

# The Report Of CIC On STCW Hours Of Rest

| Name of reporting Authority  | AUSTRALIA    |  |  |
|------------------------------|--------------|--|--|
| Total number of inspection   | 837          |  |  |
| Total number of deficiencies | 135          |  |  |
| Total number of detention    | 13           |  |  |
|                              |              |  |  |
| Name of reporting Authority  | FRANCE       |  |  |
| Total number of inspection   | 9            |  |  |
| Total number of deficiencies | 3            |  |  |
| Total number of detention    | 0            |  |  |
| Name of reporting Authority  | INDIA        |  |  |
| Total number of inspection   | 160          |  |  |
| Total number of deficiencies | 62           |  |  |
| Total number of detention    | 11           |  |  |
| Name of reporting Authority  | IRAN         |  |  |
| Total number of inspection   | 130          |  |  |
| Total number of deficiencies | 33           |  |  |
| Total number of detention    | 8            |  |  |
| Name of reporting Authority  | OMAN         |  |  |
| Total number of inspection   | 7            |  |  |
| Total number of deficiencies | 1            |  |  |
| Total number of detention    | 0            |  |  |
|                              |              |  |  |
| Name of reporting Authority  | SOUTH AFRICA |  |  |
| Total number of inspection   | 63           |  |  |
| Total number of deficiencies | 8            |  |  |
| Total number of detention    | 2            |  |  |
| Name of reporting Authority  | SUDAN        |  |  |
| Total number of inspection   | 16           |  |  |
| Total number of deficiencies | 1            |  |  |
| Total number of detention    | 1            |  |  |

# The Report Of CIC On STCW Hours Of Rest

| Name of reporting Authority  | YEMEN |
|------------------------------|-------|
| Total number of inspection   | 37    |
| Total number of deficiencies | 3     |
| Total number of detention    | 0     |

## All Reporting Authorities

| Total number of inspection   | 1259 |
|------------------------------|------|
| Total number of deficiencies | 246  |
| Total number of detention    | 35   |

### Port State Control Activities in Bangladesh

#### Introduction

Bangladesh is a littoral state situated on the vertex of the Bay of Bengal. It has the coast line of approximately 710 km. A significant aspect of Bangladesh's interest in maritime trading and transport activities are based on the facts that more than 95% of its international trade in respect of production and supplies takes place by sea. Bangladesh has three sea ports (one is under construction) and a vast network of more than hundreds of river ports spread over 5000 miles of inland waterways. This not only supports the national transport activities but also connects the hinterland of the country and its neighboring countries to international shipping, where seaborne cargoes are carried by another 3500 coastal and inland vessels.

### Sea Ports in Bangladesh

There are three main sea ports in Bangladesh – Chittagong, Mongla and Paira (under construction). Thousands of ocean going ships calls Bangladeshi ports in support of its seaborne trade every year. Bangladeshi ports also support neighboring Nepal, Bhutan and India for international shipping.



#### **Maritime Administration of Bangladesh**

The Department of Shipping (DoS) is the maritime safety administration of Bangladesh responsible for the formulation and implementation of the national policies and legislations to ensure the safety of life and ships at sea, development of shipping industry, maritime education and certification, employment and welfare of seafarers and other related matters. The department is also responsible for ensuring the compliance of international conventions relating to maritime matters. Department of shipping mainly ensures seaworthiness of Bangladesh flag ships and foreign ocean-going ships, protect marine environment from shipping activities, maritime shipping casualty investigation and prevention of unlawful acts against merchant ships in Bangladesh.

### **The Port State Control**

The Department of Shipping is entrusted with the Port State Control activities in Bangladesh. It is the national authority and the Mercantile Marine Department (MMD) is the field authority for Port State Control functions. The surveyors of the Mercantile Marine Department are the Port State Control Officers (PSCO). Bangladesh is a member of the Indian Ocean Memorandum of Understanding (IOMOU) for Port State Control where information and data are being exchanged with regard to ships having inspected by the Member States of this Memorandum. Following national legislations and international conventions are the basis for Port State Control inspections in Bangladesh:

- a. Bangladesh Merchant Shipping Ordinance, 1983 as amended.
- b. Bangladesh IMO Convention Implementation Rules, 2006.
- c. The United Nations Convention on the Law of the Seas 1982 (UNCLOS), inter alia Articles 73, 218, 226 permits coastal/port state authorities to undertake physical inspections of a foreign flag vessel voluntarily visiting their ports, anchorages or off-shore installations to verify the compliance of the applicable international rules and standards established through the competent international organizations or general diplomatic conference and, to take appropriate administrative measures, including detention of the vessel as per the laws of the respective coastal/port state.
- d. Port State Control is a harmonized regime of such inspections for foreign ships in other national ports, implemented through regional Memorandum of Understanding (MOU), for the purpose of verifying that the competency of the master and officers onboard, the condition of a ship and its equipment comply with the requirements of mandatory IMO Conventions, as listed below but not limited to:
  - (1) International Convention for the Safety of Life at Sea, 1974 as amended, including the 1988 Protocol, the International Safety Management (ISM) code and the International Ship and Port Facility Security (ISPS) Code (SOLAS 74).
  - (2) International Convention for the Prevention of Pollution from Ships, 1973 as modified by the Protocol of 1978, including Annexes I VI (MARPOL 73/78).
  - (3) International Convention on Load Lines, 1966, including the 1988 Protocol (LL 66).
  - (4) International Convention on Standards of Training, Certification and Watch Keeping for Seafarers, 1978 as amended (STCW'1978 as amended).
  - (5) International Labor Organization Merchant Shipping (Minimum Standards) Convention 1976, including the 1996 Protocol and MLC 2006 (MLC).
  - (6) International Convention on Tonnage of Ships, 1969 (Tonnage 69).
  - (7) International Regulations for Preventing Collision at Sea 1972 (COLREGS 72)

### PSC Inspection in Bangladeshi Sea Ports

PSC inspections are regional in nature, i.e., several countries have grouped together under a Memorandum of Understanding (MOU) to ensure that ships trading in their areas are not sub-standard. Bangladesh is among the 16 countries that are signatory to Indian Ocean Memorandum of Understanding (IOMOU). In addition to Bangladesh Australia, Eritrea, Sudan, South Africa, Tanzania, Mauritius, Sri Lanka, Iran, Kenya, Maldives, Oman, Yemen, Comoros, India and France are parties to IOMOU.

PSCOs in Bangladesh follow various resolutions adopted by the International Maritime Organization (IMO) which provide basic guidance for the conduct of Port State Control inspections. They also maintain consistency in the conduct of these inspections and record deficiencies of a ship, its equipment or its crew.

### Statistics of Ships Handled by Bangladeshi Sea Ports

### **Chittagong Port:**

| Year          | 2010  | 2011  | 2012  | 2013  |
|---------------|-------|-------|-------|-------|
| Ships(Called) | 2,397 | 2,447 | 2,276 | 2,339 |
| Ships(Sailed) | 2,249 | 2,248 | 2,076 | 2,156 |

### Mongla Port:

| Year          | 2010 | 2011 | 2012 | 2013 |
|---------------|------|------|------|------|
| Ships(Called) | 156  | 272  | 234  | 282  |
| Ships(Sailed) | 153  | 268  | 239  | 275  |

### **Analysis of Inspection Data**

The PSC inspection report is recorded and intimated to the Indian Ocean Computerized Information System (IOCIS). The PSC cell of the Department of Shipping, in turn studies the reports, carry put analysis, disseminate information and make relevant entries in the Department's database. Some of the findings of which are as follows:

- a. During the year 2013, a total of 27 PSC inspections were conducted by Bangladesh authority. This number rose to 39 during the year 2014. These include 06 tankers, 26 dry cargo ships and 07 follow-up inspections (dry cargo).
- b. Common deficiencies were found in MARPOL, MLC and SOLAS requirements. These are oil leakage from engine room machinery, improper garbage disposal, lack of knowledge on garbage management, improper record of rest period of crew, unacceptable crew living conditions, lack of maintenance of life saving appliances, lack of maintenance of firefighting appliances etc.

### INDIAN OCEAN MEMORANDUM OF UNDERSTANDING ON PORT STATE CONTROL

### **Conclusion:**

Despite acute shortage of qualified professionals, maritime administration of Bangladesh is working hard to continue with PSC inspections as per IMO guidelines. From year 2014, Bangladesh has just started sending inspection data to IOCIS and will take some more time to solve the pertaining issues to establish uninterrupted and more efficient PSC regime.

#### **Contact:**

Department of Shipping, 141-143, Motijheel C/A (8th floor) Dhaka-1000, Bangladesh Phone: +88029553584

Fax: +88029587301 E-mail: info@dos.gov.bd Web: www.dos.gov.bd

This work is copyright. It may be reproduced in whole or part subject to the inclusion of an acknowledgment of the source but not for commercial use or sale.

Further Information may be obtained from:

IOMOU Secretariat, Ushakal, House No. 92, Plot No. A-8, Rangavi Estate, Dabolim GOA - 403 801. INDIA.

Tel.: +91 832 2538 128/2538 398

Fax: +91 832 2538 127

This report is also available at IOMOU website www.iomou.org